Q1. COMMUNITY BENEFIT NARRATIVE REPORTING INSTRUCTIONS


The Maryland Health Services Cost Review Commission (HSCRC or Commission) is required to collect community benefit information from individual hospitals in Maryland and compile into an annual statewide, publicly available report. The Maryland General Assembly updated §19-303 of the Health General Article in the 2020 Legislative Session (HB1169/SB0774), requiring the HSCRC to update the community benefit reporting guidelines to address the growing interest in understanding the types and scope of community benefit activities conducted by Maryland's nonprofit hospitals in relation to community health needs assessments. The reporting is split into two components, a Financial Report and a Narrative Report. This reporting tool serves as the narrative report. In response to the legislation, some of the reporting questions have changed for FY 2021. Detailed reporting instructions are available here: https://bscre.maryland.gov/Panes/init_0.aspx

In this reporting tool, responses are mandatory unless specifically marked as optional. If you submit a report without responding to each question, your report may be rejected. You would then be required to fill in the missing answers before resubmitting. Questions that require a narrative response have a limit of 20,000 characters. This report need not be completed in one session and can be opened by multiple users.

For technical assistance, contact HCBHelp@hilltop.umbc.edu

₉₂ Section I - General Info Part 1 - Hospital Identification

Q3. Please confirm the information we have on file about your hospital for the fiscal year.



Q4. The next group of questions asks about the area where your hospital directs its community benefit efforts, called the Community Benefit Service Area. You may find these community health statistics useful in preparing your responses.

Q5. Please select the community health statistics that your hospital uses in its community benefit efforts.

✓ Median household income	Race: percent white
Percentage below federal poverty line (FPL)	✓ Race: percent black
Percent uninsured	Ethnicity: percent Hispanic or Latino
Percent with public health insurance	Life expectancy
✓ Percent with Medicaid	Crude death rate
Mean travel time to work	🗸 Other
Percent speaking language other than English at home	

Q6. Please describe any other community health statistics that your hospital uses in its community benefit efforts.

UM BWMC remains committed to assessing ongoing community trends and uses additional data compiled and available from public sources including but not limited to, United States Census Bureau, Maryland State Health Improvement Plan, Maryland Vital Statistics Data, CDC Wonder Database, Anne Arundel County Department of Health Report Card, Anne Arundel County Public School System. UM BWMC uses our Community Health Needs Assessment (CHNA) and internal data. The quantitative portion of the CHNA consisted of secondary data analysis of local, state and federal data sources. The Anne Arundel County Department of Health assisted with secondary data analysis. The CHNA includes estimates from hard to reach portions of the population, such as drug users, domestic violence victims, and homeless individuals. Data on these subpopulations primarily came from police reports, Emergency Department (ED) data, and the public school system. It only captures individuals who have come in the report is there is a delay between when secondary data as is collected and made available. Focus groups (11) and key informant interviews (26) were used to solicit the thoughts and opinions of diverse Anne Arundel County residents, health care providers, social service providers and community leaders. A shortcoming of the qualitative data is that not all community perspectives will be obtained, although we did our best to engage a diverse representative sample.



Q8. Section I - General Info Part 2 - Community Benefit Service Area

Q9. Please select the county or counties located in your hospital's CBSA.

Allegany County	Charles County	Prince George's County
Anne Arundel County	Dorchester County	Queen Anne's County
Baltimore City	Frederick County	Somerset County
Baltimore County	Garrett County	St. Mary's County
Calvert County	Harford County	Talbot County
Caroline County	Howard County	Washington County
Carroll County	Kent County	Wicomico County
Cecil County	Montgomery County	Worcester County

Q10. Please check all Allegany County ZIP codes located in your hospital's CBSA.

This question was not displayed to the respondent.

Q11. Please check all Anne Arundel County ZIP codes located in your hospital's CBSA.

20701	20776	21062	21146
20711	20778	21076	<mark><</mark> 21225
20714	20779	21077	21226
20724	20794	21090	21240
20733	21012	21106	21401
20736	21032	21108	21402
20751	21035	21113	21403
20754	21037	21114	21404
20755	21054	21122	21405
20758	21056	21123	21409
20764	21060	21140	21411
20765	21061	✓ 21144	21412

Q12. Please check all Baltimore City ZIP codes located in your hospital's CBSA.

This question was not displayed to the respondent.

Q13. Please check all Baltimore County ZIP codes located in your hospital's CBSA.

This question was not displayed to the respondent.

Q14. Please check all Calvert County ZIP codes located in your hospital's CBSA.

This question was not displayed to the respondent.

Q15. Please check all Caroline County ZIP codes located in your hospital's CBSA.

This question was not displayed to the respondent.

Q16. Please check all Carroll County ZIP codes located in your hospital's CBSA.

This question was not displayed to the respondent.

Q17. Please check all Cecil County ZIP codes located in your hospital's CBSA.

This question was not displayed to the respondent.

Q18. Please check all Charles County ZIP codes located in your hospital's CBSA.

This question was not displayed to the respondent.

Q19. Please check all Dorchester County ZIP codes located in your hospital's CBSA.

This question was not displayed to the respondent.

Q20. Please check all Frederick County ZIP codes located in your hospital's CBSA.

This question was not displayed to the respondent.

Q21. Please check all Garrett County ZIP codes located in your hospital's CBSA.

This question was not displayed to the respondent.

Q22. Please check all Harford County ZIP codes located in your hospital's CBSA.

This question was not displayed to the respondent.

Q23. Please check all Howard County ZIP codes located in your hospital's CBSA.

This question was not displayed to the respondent.

Q24. Please check all Kent County ZIP codes located in your hospital's CBSA.

This question was not displayed to the respondent.

Q25. Please check all Montgomery County ZIP codes located in your hospital's CBSA.

This question was not displayed to the respondent.

Q26. Please check all Prince George's County ZIP codes located in your hospital's CBSA.

This question was not displayed to the respondent.

Q27. Please check all Queen Anne's County ZIP codes located in your hospital's CBSA.

This question was not displayed to the respondent.

Q28. Please check all Somerset County ZIP codes located in your hospital's CBSA.

This question was not displayed to the respondent.

Q29. Please check all St. Mary's County ZIP codes located in your hospital's CBSA.

This question was not displayed to the respondent.

Q30. Please check all Talbot County ZIP codes located in your hospital's CBSA.

This question was not displayed to the respondent.

Q31. Please check all Washington County ZIP codes located in your hospital's CBSA.

This question was not displayed to the respondent.

Q32. Please check all Wicomico County ZIP codes located in your hospital's CBSA.

This question was not displayed to the respondent.

Q33. Please check all Worcester County ZIP codes located in your hospital's CBSA.

This question was not displayed to the respondent.

✓ Based on ZIP codes in your global budget revenue agreement. Please describe.

UM BWMC considers our Community Benefit Service Area (CBSA) to be the Anne Arundel County portions of our primary and secondary service areas as defined by our Global Budget Revenue Agreement with the Maryland Health Services Cost Review Commission.

The primary service area surrounding UM BWMC where most of our discharges originate from has some of the most vulnerable, high-risk residents in Anne Arundel County based on socioeconomic and health data. We make concerted efforts to reach vulnerable, at-risk populations, including the uninsured, racial/ethnic minorities, persons with risky health behaviors (e.g. smoking), and people with chronic health conditions (e.g. diabetes, cancer). Zip codes in our secondary service area have more localized pockets of community health needs.

Based on patterns of utilization. Please describe.

Other. Please describe.

Q35. Provide a link to your hospital's mission statement.

https://www.umms.org/bwmc/about/mission

Q36. (Optional) Is there any other information about your hospital's Community Benefit Service Area that you would like to provide?

Q37. Section II - CHNAs and Stakeholder Involvement Part 1 - Timing & Format

Q38. Within the past three fiscal years, has your hospital conducted a CHNA that conforms to IRS requirements?



Q39. Please explain why your hospital has not conducted a CHNA that conforms to IRS requirements, as well as your hospital's plan and timeframe for completing a CHNA.

This question was not displayed to the respondent.

06/18/2019

Q41. Please provide a link to your hospital's most recently completed CHNA.

https://www.umms.org/bwmc/community/assessment-plan

Q42. Please upload your hospital's most recently completed CHNA.



Q43. Section II - CHNAs and Stakeholder Involvement Part 2 - Internal CHNA Partners

Q44. Please use the table below to tell us about the internal partners involved in your most recent CHNA development.

					CHNA A	ctivities					
	N/A - Person or Organization was not Involved		Member of CHNA Committee	Participated in development of CHNA process	Advised on CHNA best practices	Participated in primary data collection	Participated in identifying priority health needs	Participated in identifying community resources to meet health needs	Provided secondary health data	Other (explain)	Other - If you selected "Other (explain)," please type your exp below:
CB/ Community Health/Population Health Director (facility level)				~							Manager of Strategic Planning and Service Line Developn
	N/A - Person or Organization was not Involved		Member of CHNA Committee	Participated in development of CHNA process	Advised on CHNA best practices	Participated in primary data collection	Participated in identifying priority health needs	Participated in identifying community resources to meet health needs	Provided secondary health data	Other (explain)	Other - If you selected "Other (explain)," please type your exp below:
CB/ Community Health/ Population Health Director (system level)											
	N/A - Person or Organization was not Involved	N/A - Position or Department does not exist	Member of CHNA Committee	Participated in development of CHNA process	Advised on CHNA best practices	Participated in primary data collection	Participated in identifying priority health needs	Participated in identifying community resources to meet health needs	Provided secondary health data	Other (explain)	Other - If you selected "Other (explain)," please type your exp below:
Senior Executives (CEO, CFO, VP, etc.) (facility level)											
	N/A - Person or Organization was not Involved	N/A - Position or Department does not exist	Member of CHNA Committee	Participated in development of CHNA process	Advised on CHNA best practices	Participated in primary data collection	Participated in identifying priority heath needs	Participated in identifying community resources to meet health needs	Provided secondary health data	Other (explain)	Other - If you selected "Other (explain)," please type your exp below:
Senior Executives (CEO, CFO, VP, etc.) (system level)					<						
	N/A - Person or Organization was not Involved		Member of CHNA Committee	Participated in development of CHNA process	Advised on CHNA best practices	Participated in primary data collection	Participated in identifying priority health needs	Participated in identifying community resources to meet health needs	Provided secondary health data	Other (explain)	Other - If you selected "Other (explain)," please type your exp below:
Board of Directors or Board Committee (facility level)											
	N/A - Person or Organization was not Involved	N/A - Position or Department does not exist	Member of CHNA Committee	Participated in development of CHNA process	on	Participated in primary data collection	Participated in identifying priority health needs	Participated in identifying community resources to meet health needs	Provided secondary health data	Other (explain)	Other - If you selected "Other (explain)," please type your exp below:
Board of Directors or Board Committee (system level)											

	N/A - Person or Organization was not Involved	Department	Member of CHNA Committee	in development	Advised on CHNA best practices	Participated in primary data collection	Participated in identifying priority health needs	Participated in identifying community resources to meet health needs	Provided secondary health data	Other (explain)	Other - If you selected "Other (explain)," please type your exp below:
Clinical Leadership (facility level)							<				
	N/A - Person or Organization was not Involved	Department	Member of CHNA Committee	in development	Advised on CHNA best practices	Participated in primary data collection	Participated in identifying priority health needs	Participated in identifying community resources to meet health needs	Provided secondary health data	Other (explain)	Other - If you selected "Other (explain)," please type your exp below:
Clinical Leadership (system level)											
	N/A - Person or Organization was not Involved	N/A - Position or Department does not exist	Member of CHNA Committee	Participated in development of CHNA process	Advised on CHNA best practices	Participated in primary data collection	Participated in identifying priority health needs	Participated in identifying community resources to meet health needs	Provided secondary health data	Other (explain)	Other - If you selected "Other (explain)," please type your exp below:
Population Health Staff (facility level)					<		<	<	<		
	N/A - Person or Organization was not Involved		Member of CHNA Committee	Participated in development of CHNA process	Advised on CHNA best practices	Participated in primary data collection	Participated in identifying priority health needs	Participated in identifying community resources to meet health needs	Provided secondary health data	Other (explain)	Other - If you selected "Other (explain)," please type your exp below:
Population Health Staff (system level)											
	N/A - Person or Organization was not Involved	Department	Member of CHNA Committee	in development	Advised on CHNA best practices	Participated in primary data collection	Participated in identifying priority health needs	Participated in identifying community resources to meet health needs	Provided secondary health data	Other (explain)	Other - If you selected "Other (explain)," please type your exp below:
Community Benefit staff (facility level)											
	N/A - Person or Organization was not Involved	N/A - Position or Department does not exist	Member of CHNA Committee	in development	Advised on CHNA best practices	Participated in primary data collection	Participated in identifying priority health needs	Participated in identifying community resources to meet health needs	Provided secondary health data	Other (explain)	Other - If you selected "Other (explain)," please type your exp below:
Community Benefit staff (system level)											
	N/A - Person or Organization was not Involved	Department	Member of CHNA Committee	Participated in development of CHNA process	on	Participated in primary data collection	Participated in identifying priority health needs	Participated in identifying community resources to meet health needs	Provided secondary health data	Other (explain)	Other - If you selected "Other (explain)," please type your exp below:
Physician(s)											
	N/A - Person or Organization was not Involved	Department	Member of CHNA Committee	development	on	Participated in primary data collection	Participated in identifying priority health needs	Participated in identifying community resources to meet health needs	Provided secondary health data	Other (explain)	Other - If you selected "Other (explain)," please type your exp below:
Nurse(s)								~			
	N/A - Person or Organization was not Involved	Department	Member of CHNA Committee	in development	Advised on CHNA best practices	Participated in primary data collection	Participated in identifying priority heath needs	Participated in identifying community resources to meet health needs	Provided secondary health data	Other (explain)	Other - If you selected "Other (explain)," please type your exp below:
Social Workers						2	2				

	N/A - Person or Organization was not Involved	N/A - Position or Department does not exist	Member of CHNA Committee	Participated in development of CHNA process	Advised on CHNA best practices	Participated in primary data collection	Participated in identifying priority health needs	Participated in identifying community resources to meet health needs	Provided secondary health data	Other (explain)	Other - If you selected "Other (explain)," please type your exp below:
Hospital Advisory Board										✓	Hospital Patient Family Advisory Committee (PFAC) provide i CHNA and community initiatives and activities.
	N/A - Person or Organization was not Involved	N/A - Position or Department does not exist	Member of CHNA Committee	Participated in development of CHNA process	Advised on CHNA best practices	Participated in primary data collection	Participated in identifying priority health needs	Participated in identifying community resources to meet health needs	Provided secondary health data	Other (explain)	Other - If you selected "Other (explain)," please type your exp below:
Other (specify)											
	N/A - Person or Organization was not Involved	N/A - Position or Department does not exist	Member of CHNA Committee	Participated in development of CHNA process	Advised on CHNA best practices	Participated in primary data collection	Participated in identifying priority health needs	Participated in identifying community resources to meet health needs	Provided secondary health data	Other (explain)	Other - If you selected "Other (explain)," please type your exp below:

Q45. Section II - CHNAs and Stakeholder Involvement Part 3 - Internal HCB Partners

Q46. Please use the table below to tell us about the internal partners involved in your community benefit activities during the fiscal year.


					Activitie	s					
	N/A - Person or Organization was not Involved	N/A - Position or Department does not exist	Selecting health needs that will be targeted	Selecting the initiatives that will be supported	Determining how to evaluate the impact of initiatives	Providing funding for CB activities	Allocating budgets for individual initiativves	Delivering CB initiatives	Evaluating the outcome of CB initiatives	Other (explain)	Other - If you selected "Other (explain)," please type your explanation below:
CB/ Community Health/Population Health Director (facility level)											Provided by Community Outreach Manager and Director of Marketing and Communications
	N/A - Person or Organization was not Involved	N/A - Position or Department does not exist	Selecting health needs that will be targeted	Selecting the initiatives that will be supported	Determining how to evaluate the impact of initiatives	Providing funding for CB activities	Allocating budgets for individual initiativves	Delivering CB initiatives	Evaluating the outcome of CB initiatives	Other (explain)	Other - If you selected "Other (explain)," please type your explanation below:
CB/ Community Health/ Population Health Director (system level)											
	N/A - Person or Organization was not Involved	N/A - Position or Department does not exist	Selecting health needs that will be targeted	Selecting the initiatives that will be supported	Determining how to evaluate the impact of initiatives	Providing funding for CB activities	Allocating budgets for individual initiativves	Delivering CB initiatives	Evaluating the outcome of CB initiatives	Other (explain)	Other - If you selected "Other (explain)," please type your explanation below:
Senior Executives (CEO, CFO, VP, etc.) (facility level)							<		<		
	N/A - Person or Organization was not Involved	N/A - Position or Department does not exist	Selecting health needs that will be targeted	Selecting the initiatives that will be supported	Determining how to evaluate the impact of initiatives	Providing funding for CB activities	Allocating budgets for individual initiativves	Delivering CB initiatives	Evaluating the outcome of CB initiatives	Other (explain)	Other - If you selected "Other (explain)," please type your explanation below:
Senior Executives (CEO, CFO, VP, etc.) (system level)											UMMS SVP provides overall guidance related to community benefit including facilitating the identification of best practices for community outreach and community benefit planning.
	N/A - Person or Organization was not Involved	N/A - Position or Department does not exist	Selecting health needs that will be targeted	Selecting the initiatives that will be supported	Determining how to evaluate the impact of initiatives	Providing funding for CB activities	Allocating budgets for individual initiativves	Delivering CB initiatives	Evaluating the outcome of CB initiatives	Other (explain)	Other - If you selected "Other (explain)," please type your explanation below:
Board of Directors or Board Committee (facility level)											
	N/A - Person or Organization was not Involved	N/A - Position or Department does not exist	Selecting health needs that will be targeted	Selecting the initiatives that will be supported	Determining how to evaluate the impact of initiatives	Providing funding for CB activities	Allocating budgets for individual initiativves	Delivering CB initiatives	Evaluating the outcome of CB initiatives	Other (explain)	Other - If you selected "Other (explain)," please type your explanation below:
Board of Directors or Board Committee (system level)	<										
	N/A - Person or Organization was not Involved	N/A - Position or Department does not exist	Selecting health needs that will be targeted	the initiatives that will be	Determining how to evaluate the impact of initiatives	Providing funding for CB activities	Allocating budgets for individual initiativves	Delivering CB initiatives	Evaluating the outcome of CB initiatives	Other (explain)	Other - If you selected "Other (explain)," please type your explanation below:

Clinical Leadership (facility level)											
	N/A - Person or Organization was not Involved	N/A - Position or Department does not exist	be	Selecting the initiatives that will be supported	Determining how to evaluate the impact of initiatives	Providing funding for CB activities	Allocating budgets for individual initiativves	Delivering CB initiatives	Evaluating the outcome of CB initiatives	Other (explain)	Other - If you selected "Other (explain)," please type your explana below:
Clinical Leadership (system level)											
	N/A - Person or Organization was not Involved	N/A - Position or Department does not exist	Selecting health needs that will be targeted	Selecting the initiatives that will be supported	Determining how to evaluate the impact of initiatives	Providing funding for CB activities	Allocating budgets for individual initiativves	Delivering CB initiatives	Evaluating the outcome of CB initiatives	Other (explain)	Other - If you selected "Other (explain)," please type your explana below:
Population Health Staff (facility level)											
	N/A - Person or Organization was not Involved	N/A - Position or Department does not exist	Selecting health needs that will be targeted	Selecting the initiatives that will be supported	Determining how to evaluate the impact of initiatives	Providing funding for CB activities	Allocating budgets for individual initiativves	Delivering CB initiatives	Evaluating the outcome of CB initiatives	Other (explain)	Other - If you selected "Other (explain)," please type your explana below:
Population Health Staff (system level)											
	N/A - Person or Organization was not Involved	N/A - Position or Department does not exist	Selecting health needs that will be targeted	Selecting the initiatives that will be supported	Determining how to evaluate the impact of initiatives	Providing funding for CB activities	Allocating budgets for individual initiativves	Delivering CB initiatives	Evaluating the outcome of CB initiatives	Other (explain)	Other - If you selected "Other (explain)," please type your explana below:
Community Benefit staff (facility level)											
	N/A - Person or Organization was not Involved	N/A - Position or Department does not exist	Selecting health needs that will be targeted	Selecting the initiatives that will be supported	Determining how to evaluate the impact of initiatives	Providing funding for CB activities	Allocating budgets for individual initiativves	Delivering CB initiatives	Evaluating the outcome of CB initiatives	Other (explain)	Other - If you selected "Other (explain)," please type your explana below:
Community Benefit staff (system level)											
	N/A - Person or Organization was not Involved	N/A - Position or Department does not exist	Selecting health needs that will be targeted	Selecting the initiatives that will be supported	Determining how to evaluate the impact of initiatives	Providing funding for CB activities	Allocating budgets for individual initiativves	Delivering CB initiatives	Evaluating the outcome of CB initiatives	Other (explain)	Other - If you selected "Other (explain)," please type your explana below:
Physician(s)											
	N/A - Person or Organization was not Involved	N/A - Position or Department does not exist	Selecting health needs that will be targeted	Selecting the initiatives that will be supported	Determining how to evaluate the impact of initiatives	Providing funding for CB activities	Allocating budgets for individual initiativves	Delivering CB initiatives	Evaluating the outcome of CB initiatives	Other (explain)	Other - If you selected "Other (explain)," please type your explana below:
Nurse(s)											
	N/A - Person or Organization was not Involved	N/A - Position or Department does not exist	Selecting health needs that will be targeted	Selecting the initiatives that will be supported	Determining how to evaluate the impact of initiatives	Providing funding for CB activities	Allocating budgets for individual initiativves	Delivering CB initiatives	Evaluating the outcome of CB initiatives	Other (explain)	Other - If you selected "Other (explain)," please type your explana below:
Social Workers									<		
	N/A - Person or Organization was not Involved	N/A - Position or Department does not exist	Selecting health needs that will be targeted	Selecting the initiatives that will be supported	Determining how to evaluate the impact of initiatives	Providing funding for CB activities	Allocating budgets for individual initiativves	Delivering CB initiatives	Evaluating the outcome of CB initiatives	Other (explain)	Other - If you selected "Other (explain)," please type your explana below:
Hospital Advisory Board											Hospital Patient Family Advisory Committee (PFAC) provide input CHNA and community initiatives and activities.
	N/A - Person or Organization was not Involved	N/A - Position or Department does not exist	Selecting health needs that will be targeted	Selecting the initiatives that will be supported	Determining how to evaluate the impact of initiatives	Providing funding for CB activities	Allocating budgets for individual initiativves	Delivering CB initiatives	Evaluating the outcome of CB initiatives	Other (explain)	Other - If you selected "Other (explain)," please type your explana below:
Other (snecify)											
	N/A - Person or Organization was not Involved	N/A - Position or Department does not exist	Selecting health needs that will be targeted	Selecting the initiatives that will be supported	Determining how to evaluate the impact of initiatives	Providing funding for CB activities	Allocating budgets for individual initiativves	Delivering CB initiatives	Evaluating the outcome of CB initiatives	Other (explain)	Other - If you selected "Other (explain)," please type your explana below:

Q47. Section II - CHNAs and Stakeholder Involvement Part 4 - Meaningful Engagement

Q48. Community participation and meaningful engagement is an essential component to changing health system behavior, activating partnerships that improve health outcomes and sustaining community ownership and investment in programs. Please use the table below to tell us about the external partners involved in your most recent CHNA. In the first column, select and describe the external participants. In the second column, select the recommended practices that each stakeholder was engaged in. The Maryland Hospital Association worked with the HSCRC to develop this list of eight recommended practices for engaging patients and communities in the CHNA process.

Refer to the FY 2021 Community Benefit Guidelines for more detail on MHA's recommended practices. Completion of this self-assessment is optional for FY 2021.



	Informed - To provide the community with balanced & objective information to assist them in understanding the problem, alternatives, opportunities and/or solutions	community feedback on	to ensure their concerns and aspirations are		- To place the decision-	Community- Driven/Led - To support the actions of community initiated, driven and/or led processes	ldentify & Engage Stakeholders	Define the community to be assessed	Collect and analyze the data	Select priority community health issues	Document and communicate results	Plan Implementation Strategies	Implement Improvement Plans	Evaluate Progress
Local Govt. Organizations Please list the organizations here:														
	Informed - To provide the community with balanced & objective information to assist them in understanding the problem, alternatives, opportunities and/or solutions	community feedback on	aspirations	community in each	the decision-	Community- Driven/Led - To support the actions of community initiated, driven and/or led processes	ldentify & Engage Stakeholders	Define the community to be assessed	Collect and analyze the data	Select priority community health issues	Document and communicate results	Plan Implementation Strategies	Implement Improvement Plans	Evaluate Progress
Faith-Based Organizations			Involved -	Collaborated										
	Informed - To provide the community with balanced & objective information to assist them in understanding the problem, alternatives, opportunities and/or solutions	community feedback on	aspirations	community in each aspect of the decision including the development of	the decision-	Community- Driven/Led - To support the actions of community initiated, driven and/or led processes	ldentify & Engage Stakeholders	Define the community to be assessed	Collect and analyze the data	Select priority community health issues	Document and communicate results	Plan Implementation Strategies	Implement Improvement Plans	Evaluate Progress
School - K-12 Please list the schools here:														
	Informed - To provide the community with balanced & objective information to assist them in understanding the problem, alternatives, opportunities and/or solutions	community feedback on analysis,	to ensure their concerns and aspirations are		- To place the decision-	Community- Driven/Led - To support the actions of community initiated, driven and/or led processes	ldentify & Engage Stakeholders	Define the community to be assessed	Collect and analyze the data	Select priority community health issues	Document and communicate results	Plan Implementation Strategies	Implement Improvement Plans	Evaluate Progress
School - Colleges, Universities, Professional Schools Please list the schools here:														
	Informed - To provide the community with balanced & objective information to assist them in understanding the problem, alternatives, opportunities and/or solutions	community feedback on analysis,	to ensure their concerns and aspirations are		- To place the decision-	Community- Driven/Led - To support the actions of community initiated, driven and/or led processes	ldentify & Engage Stakeholders	Define the community to be assessed	Collect and analyze the data	Select priority community health issues	Document and communicate results	Plan Implementation Strategies	Implement Improvement Plans	Evaluate Progress
Behavioral Health Organizations Please list the organizations here:														
	Informed - To provide the community with balanced & objective information to assist them in understanding the problem, alternatives, opportunities and/or solutions	community feedback on analysis,	the process to ensure their concerns and aspirations are	community in each aspect of the decision including the	- To place the decision-	Community- Driven/Led - To support the actions of community initiated, driven and/or led processes	ldentify & Engage Stakeholders	Define the community to be assessed	Collect and analyze the data	Select priority community health issues	Document and communicate results	Plan Implementation Strategies	Implement Improvement Plans	Evaluate Progress
Social Service Organizations Please list the organizations here:														

	Informed - To provide the community with balanced & objective information to assist them in understanding the problem, alternatives, opportunities and/or solutions	Consulted - To obtain community feedback on analysis, alternatives and/or solutions	Involved - To work directly with community throughout the process to ensure their concerns and aspirations are consistently understood and considered	community in each aspect of the decision including the development of alternatives &	Delegated - To place the decision- making in the hands of the community	Community- Driven/Led - To support the actions of community initiated, driven and/or led processes	ldentify & Engage Stakeholders	Define the community to be assessed	Collect and analyze the data	Select priority community health issues	Document and communicate results	Plan Implementation Strategies	Implement Improvement Plans	Evaluate Progress
Post-Acute Care Facilities please list the facilities here:														
	Informed - To provide the community with balanced & objective information to assist them in understanding the problem, alternatives, opportunities and/or solutions	community feedback on	Involved - To work directly with community throughout the process to ensure their concerns and aspirations are consistently understood and considered	community in each aspect of the decision including the development of alternatives &	Delegated - To place the decision- making in the hands of the community	Community- Driven/Led - To support the actions of community initiated, driven and/or led processes	ldentify & Engage Stakeholders	Define the community to be assessed	Collect and analyze the data	Select priority community health issues	Document and communicate results	Plan Implementation Strategies	Implement Improvement Plans	Evaluate Progress
Community/Neighborhood Organizations Please list the organizations here:														
	Informed - To provide the community with balanced & objective information to assist them in understanding the problem, alternatives, opportunities and/or solutions	community feedback on	to ensure their concerns and	community in each aspect of the decision including the development of alternatives &	- To place the decision-	Community- Driven/Led - To support the actions of community initiated, driven and/or led processes	ldentify & Engage Stakeholders	Define the community to be assessed	Collect and analyze the data	Select priority community health issues	Document and communicate results	Pian Implementation Strategies	Implement Improvement Plans	Evaluate Progress
Consumer/Public Advocacy Organizations Please list the organizations here:														
	Informed - To provide the community with balanced & objective information to assist them in understanding the problem, alternatives, opportunities and/or solutions	community feedback on analysis,	to ensure their concerns and aspirations are	community in each aspect of the decision including the	- To place the decision- making in the hands of the	the actions of	ldentify & Engage Stakeholders	Define the community to be assessed	Collect and analyze the data	Select priority community health issues	Document and communicate results	Plan Implementation Strategies	Implement Improvement Plans	Evaluate Progress
Other If any other people or organizations were involved, please list them here:														
	Informed - To provide the community with balanced & objective information to assist them in understanding the problem, alternatives, opportunities and/or solutions	community feedback on analysis,	to ensure their concerns and aspirations are	- To partner		the actions of community initiated, driven	ldentify & Engage Stakeholders	Define the community to be assessed	Collect and analyze the data	Select priority community health issues	Document and communicate results	Pian Implementation Strategies	Implement Improvement Plans	Evaluate Progress

 $_{\mbox{\scriptsize Q49.}}$ Section II - CHNAs and Stakeholder Involvement Part 5 - Follow-up

Q50. Has your hospital adopted an implementation strategy following its most recent CHNA, as required by the IRS?

YesNo

Q51. Please enter the date on which the implementation strategy was approved by your hospital's governing body.

06/17/2019

Q52. Please provide a link to your hospital's CHNA implementation strategy.

https://www.umms.org/bwmc/community/assessment-plan

Q222. Please upload your hospital's CHNA implementation strategy.



Q53. Please explain why your hospital has not adopted an implementation strategy. Please include whether the hospital has a plan and/or a timeframe for an implementation strategy.

This question was not displayed to the respondent.

Q54. Please select the CHNA Priority Area Categories most relevant to your most recent CHNA. The list of categories is based on the Healthy People 2030 objectives available here. This list is not exhaustive. Please select "other" and describe any CHNA Priority Area Categories that are not captured by this list. Select all that apply even if a need was not addressed by a reported initiative.

Health Conditions - Addiction	Health Behaviors - Drug and Alcohol Use	✓ Populations - Women
Health Conditions - Arthritis	Health Behaviors - Emergency Preparedness	Populations - Workforce
Health Conditions - Blood Disorders	Health Behaviors - Family Planning	Settings and Systems - Community
Health Conditions - Cancer	Health Behaviors - Health Communication	✓ Settings and Systems - Environmental Health
Health Conditions - Chronic Kidney Disease	Health Behaviors - Injury Prevention	Settings and Systems - Global Health
Health Conditions - Chronic Pain	Health Behaviors - Nutrition and Healthy Eating	Settings and Systems - Health Care
Health Conditions - Dementias	Health Behaviors - Physical Activity	✓ Settings and Systems - Health Insurance
Health Conditions - Diabetes	Health Behaviors - Preventive Care	Settings and Systems - Health IT
Health Conditions - Foodborne Illness	Health Behaviors - Safe Food Handling	Settings and Systems - Health Policy
Health Conditions - Health Care-Associated Infections	Health Behaviors - Sleep	Settings and Systems - Hospital and Emergency Services
✓ Health Conditions - Heart Disease and Stroke	V Health Behaviors - Tobacco Use	✓ Settings and Systems - Housing and Homes
Health Conditions - Infectious Disease	Health Behaviors - Vaccination	Settings and Systems - Public Health Infrastructure
Health Conditions - Mental Health and Mental Disorders	Health Behaviors - Violence Prevention	Settings and Systems - Schools
✓ Health Conditions - Oral Conditions	Populations - Adolescents	✓ Settings and Systems - Transportation
Health Conditions - Osteoporosis	Populations - Children	Settings and Systems - Workplace
Health Conditions - Overweight and Obesity	Populations - Infants	✓ Social Determinants of Health - Economic Stability
✓ Health Conditions - Pregnancy and Childbirth	Populations – LGBT	Social Determinants of Health - Education Access and Quality
✓ Health Conditions - Respiratory Disease	Populations - Men	Social Determinants of Health - Health Care Access and Quality
Health Conditions - Sensory or Communication Disorders	Populations - Older Adults	Social Determinants of Health - Neighborhood and Built Environment
Health Conditions - Sexually Transmitted Infections	Populations - Parents or Caregivers	Social Determinants of Health - Social and Community Context
Health Behaviors - Child and Adolescent Development	Populations - People with Disabilities	Other (specify)

Q56. (Optional) Please use the box below to provide any other information about your CHNA that you wish to share.

Q57. (Optional) Please attach any files containing information regarding your CHNA that you wish to share.

Q59. Please use the questions below to provide details regarding the initiatives to address the CHNA Priority Area Categories selected in the previous question.

For those hospitals completing the <u>optional</u> CHNA financial reporting in FY 2021, please ensure that these tie directly to line item initiatives in the financial reporting template.

For those hospitals **not** completing the **<u>optional</u>** CHNA financial template, please provide this information for as many initiatives as you deem feasible.

Please note that hospitals will be required to report on each CHNA-related initiative in FY 2022.

Q163. Please describe the initiative(s) addressing Health Conditions - Addiction.

This question was not displayed to the respondent.

Q182. Please describe the initiative(s) addressing Health Conditions - Arthritis.

This question was not displayed to the respondent.

Q183. Please describe the initiative(s) addressing Health Conditions - Blood Disorders.

This question was not displayed to the respondent.

Q184. Please describe the initiative(s) addressing Health Conditions - Cancer.

	Health Conditions - Cancer Initiative Details										
	Initiative Name	Initiative Goal/Objective	Initiative Outcomes to Date	Data Used to Measure Outcomes							
Initiative A											
Initiative B											
Initiative C											
Initiative D											
Initiative E											
Initiative F											
Initiative G											
Initiative H											
Initiative I											
Initiative J											
All Other Initiatives											

Q185. Please describe the initiative(s) addressing Health Conditions - Chronic Kidney Disease.

This question was not displayed to the respondent.

Q186. Please describe the initiative(s) addressing Health Conditions - Chronic Pain.

This question was not displayed to the respondent.

Q187. Please describe the initiative(s) addressing Health Conditions - Dementias.

This question was not displayed to the respondent.

Q188. Please describe the initiative(s) addressing Health Conditions - Diabetes.

Health Conditions - Diabetes Initiative Details

	Initiative Name	Initiative Goal/Objective	Initiative Outcomes to Date	Data Used to Measure Outcomes
Initiative A				
Initiative B				
Initiative C				
Initiative D				
Initiative E				
Initiative F				
Initiative G				
Initiative H				

Initiative I		
Initiative J		
All Other Initiatives		

Q189. Please describe the initiative(s) addressing Health Conditions - Foodborne Illness.

This question was not displayed to the respondent.

Q190. Please describe the initiative(s) addressing Health Conditions - Health Care-Associated Infections.

This question was not displayed to the respondent.

Q191. Please describe the initiative(s) addressing Health Conditions - Heart Disease and Stroke.

Health Conditions - Heart Disease and Stroke Details Initiative Goal/Objective Initiative Name Initiative Outcomes to Date Data Used to Measure Outcomes Initiative А Initiative B Initiative C Initiative D Initiative E Initiative F Initiative G Initiative H Initiative I Initiative J All Other Initiatives

Q192. Please describe the initiative(s) addressing Health Conditions - Infectious Disease.

This question was not displayed to the respondent.

Q193. Please describe the initiative(s) addressing Health Conditions - Mental Health and Mental Disorders.

Health Conditions - Mental Health and Mental Disorders Initiative Details

	Initiative Name	Initiative Goal/Objective	Initiative Outcomes to Date	Data Used to Measure Outcomes
Initiative A				
Initiative B				
Initiative C				
Initiative D				
Initiative E				
Initiative F				
Initiative G				
Initiative H				
Initiative I				
Initiative J				
All Other Initiatives				

$\ensuremath{\textit{Q194}}\xspace.$ Please describe the initiative(s) addressing Health Conditions - Oral Conditions.

	Health Conditions - Oral Conditions Initiative Details			
	Initiative Name	Initiative Goal/Objective	Initiative Outcomes to Date	Data Used to Measure Outcomes
Initiative A				
Initiative B				
Initiative C				
Initiative D				

Initiative E		
Initiative F		
Initiative G		
Initiative H		
Initiative I		
Initiative J		
All Other Initiatives		

 $\ensuremath{\textit{Q195}}$. Please describe the initiative(s) addressing Health Conditions - Osteoporosis.

This question was not displayed to the respondent.

Q196. Please describe the initiative(s) addressing Health Conditions - Overweight and Obesity.

		Health Conditions - Overweigh	nt and Obesity Initiative Details	
	Initiative Name	Initiative Goal/Objective	Initiative Outcomes to Date	Data Used to Measure Outcomes
Initiative A				
Initiative B				
Initiative C				
Initiative D				
Initiative E				
Initiative F				
Initiative G				
Initiative H				
Initiative I				
Initiative J				
All Other Initiatives				

Q197. Please describe the initiative(s) addressing Health Conditions - Pregnancy and Childbirth.

Health Conditions - Pregnancy and Childbirth Initiative Details

	Initiative Name	Initiative Goal/Objective	Initiative Outcomes to Date	Data Used to Measure Outcomes
Initiative A				
Initiative B				
Initiative C				
Initiative D				
Initiative E				
Initiative F				
Initiative G				
Initiative H				
Initiative I				
Initiative J				
All Other Initiatives				

Q198. Please describe the initiative(s) addressing Health Conditions - Respiratory Disease.

Health Conditions - Respiratory Disease Initiative Details

	Initiative Name	Initiative Goal/Objective	Initiative Outcomes to Date	Data Used to Measure Outcomes
Initiative A				
Initiative B				
Initiative C				
Initiative D				
Initiative E				

Initiative F		
Initiative G		
Initiative H		
Initiative I		
Initiative J		
All Other Initiatives		

Q199. Please describe the initiative(s) addressing Health Conditions - Sensory or Communication Disorders.

This question was not displayed to the respondent.

Q200. Please describe the initiative(s) addressing Health Conditions - Sexually Transmitted Infections.

This question was not displayed to the respondent.

Q201. Please describe the initiative(s) addressing Health Behaviors - Child and Adolescent Development.

This question was not displayed to the respondent.

Q202. Please describe the initiative(s) addressing Health Behaviors - Drug and Alcohol Use.

This question was not displayed to the respondent.

Q203. Please describe the initiative(s) addressing Health Behaviors - Emergency Preparedness.

This question was not displayed to the respondent.

Q204. Please describe the initiative(s) addressing Health Behaviors - Family Planning.

This question was not displayed to the respondent.

 $\ensuremath{\textit{Q205.Please}}$ describe the initiative(s) addressing Health Behaviors - Health Communication.

This question was not displayed to the respondent.

Q206. Please describe the initiative(s) addressing Health Behaviors - Injury Prevention.

This question was not displayed to the respondent.

Q207. Please describe the initiative(s) addressing Health Behaviors - Nutrition and Healthy Eating.

Health Behaviors - Nutrition and Healthy Eating Initiative Details

	Initiative Name	Initiative Goal/Objective	Initiative Outcomes to Date	Data Used to Measure Outcomes
Initiative A				
Initiative B				
Initiative C				
Initiative D				
Initiative E				
Initiative F				
Initiative G				
Initiative H				
Initiative I				
Initiative J				
All Other Initiatives				

 $\ensuremath{\textit{Q208}}$. Please describe the initiative(s) addressing Health Behaviors - Physical Activity.

This question was not displayed to the respondent.

Q209. Please describe the initiative(s) addressing Health Behaviors - Preventive Care.

Q210. Please describe the initiative(s) addressing Health Behaviors - Safe Food Handling.

This question was not displayed to the respondent.

 $\ensuremath{\textit{Q211}}$. Please describe the initiative(s) addressing Health Behaviors - Sleep.

This question was not displayed to the respondent.

Q212. Please describe the initiative(s) addressing Health Behaviors - Tobacco Use.

Health Behaviors - Tobacco Use Initiative Details

	Initiative Name	Initiative Goal/Objective	Initiative Outcomes to Date	Data Used to Measure Outcomes
Initiative A				
Initiative B				
Initiative C				
Initiative D				
Initiative E				
Initiative F				
Initiative G				
Initiative H				
Initiative I				
Initiative J				
All Other Initiatives				

Q213. Please describe the initiative(s) addressing Health Behaviors - Vaccination.

This question was not displayed to the respondent.

 $\ensuremath{\textit{Q214}}$. Please describe the initiative(s) addressing Health Behaviors - Violence Prevention.

This question was not displayed to the respondent.

Q215. Please describe the initiative(s) addressing Populations - Adolescents.

This question was not displayed to the respondent.

Q216. Please describe the initiative(s) addressing Populations - Children.

This question was not displayed to the respondent.

Q217. Please describe the initiative(s) addressing Populations - Infants.

	Populations - Infants Initiative Details			
	Initiative Name	Initiative Goal/Objective	Initiative Outcomes to Date	Data Used to Measure Outcomes
Initiative A				
Initiative B				
Initiative C				
Initiative D				
Initiative E				
Initiative F				
Initiative G				
Initiative H				
Initiative I				
Initiative J				
All Other Initiatives				

Q218. Please describe the initiative(s) addressing Populations - LGBT.

Q219. Please describe the initiative(s) addressing Populations - Men.

This question was not displayed to the respondent.

Q220. Please describe the initiative(s) addressing Populations - Older Adults.

This question was not displayed to the respondent.

Q221. Please describe the initiative(s) addressing Populations - Parents or Caregivers.

This question was not displayed to the respondent.

Q222. Please describe the initiative(s) addressing Populations - People with Disabilities.

This question was not displayed to the respondent.

Q223. Please describe the initiative(s) addressing Populations - Women.

Populations - Women Initiative Details Initiative Name Initiative Goal/Objective Initiative Outcomes to Date Data Used to Measure Outcomes Initiative А Initiative B Initiative C Initiative D Initiative Е Initiative F Initiative G Initiative H Initiative I Initiative J All Other Initiatives

Q224. Please describe the initiative(s) addressing Populations - Workforce.

This question was not displayed to the respondent.

Q225. Please describe the initiative(s) addressing Settings and Systems - Community.

Settings and Systems - Community Initiative Details

	Initiative Name	Initiative Goal/Objective	Initiative Outcomes to Date	Data Used to Measure Outcomes
Initiative A				
Initiative B				
Initiative C				
Initiative D				
Initiative E				
Initiative F				
Initiative G				
Initiative H				
Initiative I				
Initiative J				
All Other Initiatives				

Q226. Please describe the initiative(s) addressing Settings and Systems - Environmental Health.

Settings and Systems - Environmental Health Initiative Details

	Initiative Name	Initiative Goal/Objective	Initiative Outcomes to Date	Data Used to Measure Outcomes
Initiative A				
Initiative B				
Initiative C				

Initiative D		
Initiative E		
Initiative F		
Initiative G		
Initiative H		
Initiative I		
Initiative J		
All Other Initiatives		

Q227. Please describe the initiative(s) addressing Settings and Systems - Global Health.

This question was not displayed to the respondent.

Q228. Please describe the initiative(s) addressing Settings and Systems - Health Care.

This question was not displayed to the respondent.

Q229. Please describe the initiative(s) addressing Settings and Systems - Health Insurance.

Settings and Systems - Health Insurance Initiative Details

	Initiative Name	Initiative Goal/Objective	Initiative Outcomes to Date	Data Used to Measure Outcomes
Initiative A				
Initiative B				
Initiative C				
Initiative D				
Initiative E				
Initiative F				
Initiative G				
Initiative H				
Initiative I				
Initiative J				
All Other Initiatives				

 $\ensuremath{\textit{Q230.Please}}$ describe the initiative(s) addressing Settings and Systems - Health IT.

This question was not displayed to the respondent.

Q231. Please describe the initiative(s) addressing Settings and Systems - Health Policy.

This question was not displayed to the respondent.

Q232. Please describe the initiative(s) addressing Settings and Systems - Hospital and Emergency Services.

This question was not displayed to the respondent.

$\ensuremath{\textit{Q233.Please}}$ describe the initiative(s) addressing Settings and Systems - Housing and Homes.

Initiative I		
Initiative		
inidadive		
1		
J		
All Others		
All Other		
All Other Initiatives		

Q234. Please describe the initiative(s) addressing Settings and Systems - Public Health Infrastructure.

This question was not displayed to the respondent.

Q235. Please describe the initiative(s) addressing Settings and Systems - Schools.

This question was not displayed to the respondent.

Q236. Please describe the initiative(s) addressing Settings and Systems - Transportation.

Settings and Systems - Transportation Initiative Details Initiative Name Initiative Goal/Objective Initiative Outcomes to Date Data Used to Measure Outcomes Initiative А Initiative B Initiative C Initiative D Initiative E Initiative F Initiative G Initiative H Initiative I Initiative J All Other Initiatives

Q237. Please describe the initiative(s) addressing Settings and Systems - Workplace.

This question was not displayed to the respondent.

Q238. Please describe the initiative(s) addressing Social Determinants of Health - Economic Stability.

Social Determinants of Health - Economic Stability Initiative Details

	Initiative Name	Initiative Goal/Objective	Initiative Outcomes to Date	Data Used to Measure Outcomes
Initiative A	Hungry Harvest Produce Boxes	Provide free boxes of fresh produce to residents to encourage a healthy diet and make healthy foods accessible.	2,300 provided	Number of boxes distributed.
Initiative B				
Initiative C				
Initiative D				
Initiative E				
Initiative F				
Initiative G				
Initiative H				
Initiative I				
Initiative J				
All Other Initiatives				

Q239. Please describe the initiative(s) addressing Social Determinants of Health - Education Access and Quality.

This question was not displayed to the respondent.

Q240. Please describe the initiative(s) addressing Social Determinants of Health - Health Care Access and Quality.

Social Determinants of Health - Health Care Access and Quality Initiative Details

Initiative A	Free Flu Vaccinations	Provide free flu vaccinations to anyone age 3 and up, focusing on vulnerable zip code areas	500 vaccinated	Number vaccinated
Initiative B	Free COVID-19 Mobile Vaccination	Provide free COVID-19 vaccinations to anyone age 12 and up, focusing on vulnerable zip code areas	1,280 doses	Number of first and second doses of COVID-19 vaccine administered at pop-up community sites.
Initiative C	Free COVID-19 Testing	Provide free COVID-19 testing to increase access to testing within the county	2,147 tested	Number of people tested
Initiative D	COVID-19 Education Kits	Provide free education kits that include a face mask, hand sanitizer, and information on staying healthy during the COVID pandemic.	1,850 kits distributed	Number of kits distributed.
Initiative E	COVID-19 Vaccine Education Sessions	Provide an outlet for community members to learn about the COVID-19 vaccines and ask questions to a medical expert directly.	7 sessions; 232 attended	Number of attendees at listening sessions.
Initiative F	Community COVID-19 Vaccine Clinic at UM BWMC	Provide free COVID-19 vaccinations to our community, increasing access to broader community.	19,041 doses	Number of first and second doses of COVID-19 vaccine administered in community-facing vaccine clinic on UM BWMC hospital campus.
Initiative G				
Initiative H				
Initiative I				
Initiative J				
All Other Initiatives				

Q241. Please describe the initiative(s) addressing Social Determinants of Health - Neighborhood and Built Environment.

This question was not displayed to the respondent.

Q242. Please describe the initiative(s) addressing Social Determinants of Health - Social and Community Context.

This question was not displayed to the respondent.

Q243. Please describe the initiative(s) addressing other priorities.

This question was not displayed to the respondent.

Q130. Were all the needs identified in your most recently completed CHNA addressed by an initiative of your hospital?

YesNo

Q131.

In your most recently completed CHNA, the following community health needs were identified: Health Conditions - Cancer, Health Conditions - Diabetes, Health Conditions - Heart Disease and Stroke, Health Conditions - Mental Health and Mental Disorders, Health Conditions - Oral Conditions, Health Conditions - Overweight and Obesity, Health Conditions - Pregnancy and Childbirth, Health Conditions - Respiratory Disease, Health Behaviors - Nutrition and Healthy Eating, Health Behaviors -Tobacco Use, Populations - Infants, Populations - Women, Settings and Systems - Community, Settings and Systems - Environmental Health, Settings and Systems - Health Insurance, Settings and Systems - Housing and Homes, Settings and Systems - Transportation, Social Determinants of Health - Economic Stability, Social Determinants of Health - Health Care Access and Quality Other:

Using the checkboxes below, select the needs that appear in the list above that were NOT addressed by your community benefit initiatives.

Access to Health Services: Health Insurance	Heart Disease and Stroke
Access to Health Services: Practicing PCPs	
Access to Health Services: Regular PCP Visits	Immunization and Infectious Diseases
Access to Health Services: ED Wait Times	Injury Prevention
Access to Health Services: Outpatient Services	Lesbian, Gay, Bisexual, and Transgender Health
Adolescent Health	Maternal and Infant Health
Arthritis, Osteoporosis, and Chronic Back Conditions	Nutrition and Weight Status
Behavioral Health, including Mental Health and/or Substance Abuse	Older Adults
	✓ Oral Health
Children's Health	Physical Activity
Chronic Kidney Disease	Respiratory Diseases
Community Unity	Sexually Transmitted Diseases
Dementias, including Alzheimer's Disease	Sleep Health

Diabetes	Telehealth
Disability and Health	Tobacco Use
Educational and Community-Based Programs	Violence Prevention
Environmental Health	Vision
Family Planning	Wound Care
Food Safety	Housing & Homelessness
Global Health	Transportation
Health Communication and Health Information Technology	✓ Unemployment & Poverty
Health Literacy	Other Social Determinants of Health
Health-Related Quality of Life & Well-Being	✓ Other (specify) Affordable Child Care

Q132. Why were these needs unaddressed?

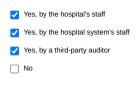
Lack of affordable dental services, environmental health concerns, and transportation barriers are community health needs identified through the CHNA not directly being addressed by UM BWMC. UM BWMC will support the advancement of community health improvement initiatives in these areas as feasible.UM BWMC not not provide routine dental care at this time, but we do refer patients to low-cost dental clinics for care. We subsidized oral surgery on-call services and have oral surgeons on our medical staff. UM BWMC partners with the Anne Arundel County Department of Health to divert dental patients presenting to the ED to providers in the community. Patients will be treated within 24-48 hours of their ED visit. Care Coordination will be provided to prevent repeat ED visits. Environmental health concerns are being addressed by the Anne Arundel County Department of Health' Bureau of Environmental Health Services and other local environmental advocacy organizations. Public transportation is not in the scope of services that UM BWMC can provide as a hospital, howver, we do provide some transportation assistance through our care management program and our Transitional Care Center. We also provide transportation in the Central Maryland region. Other needs identified in the CHNA include affordable housing, homelessness, and affordable and quality child care. UM BWMC will support these priorities through participation in economic development initiatives and community building activities, and health profession training designed to help improve socioeconomic wellbeing of individuals and the local community.

Q244. Please describe the hospital's efforts to track and reduce health disparities in the community it serves.

UM BWMC uses its Community Health Needs Assessment and other available public data to target outreach programming to areas with vulnerable populations. Programming such as food insecurity and healthy food distributions can be tracked and compared to ongoing data collection to see the reduction in diabetes and heart disease cases. Patient data is also tracked through care managers, nurse navigators, and through the Transitional Care Center for high-risk utilizers in need of additional support services.
Q245. If your hospital reported rate support for categories other than Charity Care, Graduate Medical Education, and the Nurse Support Programs in the financial report template, please select the rate supported programs here:
Regional Partnership Catalyst Grant Program
The Medicare Advantage Partnership Grant Program
The COVID-19 Long-Term Care Partnership Grant
✓ The COVID-19 Community Vaccination Program
The Population Health Workforce Support for Disadvantaged Areas Program
Other (Describe)
<i>Q129.</i> If you wish, you may upload a document describing your community benefit initiatives in more detail.

Q60. Section III - CB Administration

Q61. Does your hospital conduct an internal audit of the annual community benefit financial spreadsheet? Select all that apply.



Q246. Please describe the third party audit process used.

Q62. Does your hospital conduct an internal audit of the community benefit narrative?





Q133. Do any of the hospital's community benefit operations/activities align with the Statewide Integrated Health Improvement Strategy (SIHIS)? Please select all that apply and describe how your initiatives are targeting each SIHIS goal. <u>More information about SIHIS may be found here</u>.

Diabetes -	- Reduce	the mean	BMI fo	r Marvland	l residents

- Opioid Use Disorder Improve overdose mortality
- Maternal and Child Health Reduce severe maternal morbidity rate

Q134. (Optional) Did your hospital's initiatives during the fiscal year address other state health goals? If so, tell us about them below.

Q135. Section IV - Physician Gaps & Subsidies

Q223. Did your hospital report physician gap subsidies on Worksheet 3 of its community benefit financial report for the fiscal year?

- No
- 🔵 Yes

Q218. As required under HG§19-303, please select all of the gaps in physician availability resulting in a subsidy reported in the Worksheet 3 of financial section of Community Benefit report. Please select "No" for any physician specialty types for which you did not report a subsidy.

	Is there a gap subs	o resulting in a sidy?	What type of subsidy?	
	Yes	No		
Allergy & Immunology	0	۲		
Anesthesiology	0	۲		
Cardiology	0	۲		
Dermatology	0	۲		
Emergency Medicine	۲	0	Coverage of emergency department call	
Endocrinology, Diabetes & Metabolism	۲	0	Physician provision of financial assistance	
Family Practice/General Practice	۲	0	Physician provision of financial assistance	
Geriatrics	0	۲		
Internal Medicine	0	۲		
Medical Genetics	0	۲		
Neurological Surgery	0	۲		
Neurology	0	۲		
Obstetrics & Gynecology	۲	0	Physician provision of financial assistance	
Dncology-Cancer	0	۲		
Dphthamology	0	۲		
Drthopedics	0	۲		
Otololaryngology	0	۲		
Pathology	0	۲		
Pediatrics	0	۲		
Physical Medicine & Rehabilitation	0	۲		
Plastic Surgery	0	۲		
Preventive Medicine	0	۲		
Psychiatry	٢	0	Physician provision of financial assistance	
Radiology	0	۲		
Surgery	0	۲		
Urology	0	\bigcirc		
Other. (Describe) Transitional Care Center		0	Physician provision of financial assistance	

Q219. Please explain how you determined that the services would not otherwise be available to meet patient demand and why each subsidy was needed, including relevant data. Please provide a description for each line-item subsidy listed in Worksheet 3 of the financial report.

Hospital-based physicians: physician rates are subsidized for our Pediatric Dept, Labor and Delivery, Women's Health Services, Inpatient Psychiatric Care, Transitional Care Center, and Diabetes Center to ensure access and continuity of care, particularly among vulnerable populations. Coverage of Emergency Department Call: Physician services are subsidized to ensure specialized care in urology, general surgery, orthopedic surgery, neuro surgery, as well as services for victims of crimes care in our ED.

Q140. Section VI - Financial Assistance	Policv	(FAP)
---	--------	-------

Q141. Upload a copy of your hospital's financial assistance policy.

Financial Assistance Policy.pdf	
475.5KB	
application/pdf	

Q220. Provide the link to your hospital's financial assistance policy.

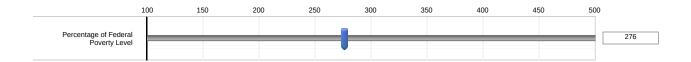
https://www.umms.org/bwmc/patients-visitors/for-patients/financial-assistance

Q147. Has your FAP changed within the last year? If so, please describe the change.

- No, the FAP has not changed.
- Yes, the FAP has changed. Please describe:


Q143. Maryland hospitals are required under Health General \$19-214.1(b)(2)(i) COMAR 10.37.10.26(A-2)(2)(a)(i) to provide free medically necessary care to patients with family income at or below 200 percent of the federal poverty level (FPL).

Please select the percentage of FPL below which your hospital's FAP offers free care.




Q144. Maryland hospitals are required under COMAR 10.37.10.26(A-2)(2)(a)(ii) to provide reduced-cost, medically necessary care to low-income patients with family income between 200 and 300 percent of the federal poverty level.

Please select the range of the percentage of FPL for which your hospital's FAP offers reduced-cost care.



Q145. Maryland hospitals are required under Health General \$19-214.1(b)(2)(iii) COMAR 10.37.10.26(A-2)(3) to provide reduced-cost, medically necessary care to patients with family income below 500 percent of the federal poverty level who have a financial hardship. Financial hardship is defined in Health General \$19-214.1(a)(2) and COMAR 10.37.10.26(A-2)(1)(b)(i) as a medical debt, incurred by a family over a 12-month period that exceeds 25 percent of family income.

Please select the range of the percentage of FPL for which your hospital's FAP offers reduced-cost care for financial hardship.





Q221. Per Health General Article \$19-303 (c)(4)(ix), list each tax exemption your hospital claimed in the preceding tax able year (select all that apply)

Federal corporate income tax
State corporate income tax
✓ State sales tax
Local property tax (real and personal)
Other (Describe)

Q150. Summary & Report Submission

Q151.

Attention Hospital Staff! IMPORTANT!

You have reached the end of the questions, but you are not quite finished. Your narrative has not yet been fully submitted. Once you proceed to the next screen using the right arrow button below, you cannot go backward. You cannot change any of your answers if you proceed beyond this screen.

We strongly urge you to contact us at <u>hcbhelp@hilltop.umbc.edu</u> to request a copy of your answers. We will happily send you a pdf copy of your narrative that you can share with your leadership, Board, or other interested parties. If you need to make any corrections or change any of your answers, you can use the Table of Contents feature to navigate to the appropriate section of the narrative.

Once you are fully confident that your answers are final, return to this screen then click the right arrow button below to officially submit your narrative.

Location Data
Location: (<u>39.264495849609, -76.622398376465)</u>
Source: GeoIP Estimation
Pittsburgh Harrisburg New York Harrisburg New Jersey SWilmington Balfore Germantown West Virginia Virginia



Community Health Needs Assessment Fiscal Years 2019-2021

Approved by the UM BWMC Board Community Benefit Committee: June 10, 2019

Published: June 18, 2019

University of Maryland Baltimore Washington Medical Center 301 Hospital Drive Glen Burnie, MD 21061

www.mybwmc.org

Table of Contents
Section 1: Community Health Needs Assessment (CHNA)


Process	3
Summary of CHNA Findings	5
Section 2: Prioritization of Community Health Needs	18
Process	
UM BWMC's Selected Community Benefit Priorities	19
Community Health Needs Not Selected as Community Benefit Priorities	20

Section 1: Community Health Needs Assessment (CHNA)

The Anne Arundel County Health Needs Assessment (CHNA) was conducted under the auspices of the Healthy Anne Arundel Coalition with leadership from UM BWMC, Anne Arundel Medical Center, Anne Arundel County Department of Health, Anne Arundel County Mental Health Agency, Inc., Community Foundation of Anne Arundel County, Annapolis and Anne Arundel County YWCA, and the Anne Arundel County Partnership for Children, Youth and Families. The goal of the CHNA was to help frame informed decisions about community health needs and trends in Anne Arundel County in order plan, implement and evaluate actions to address those needs. The CHNA was unveiled at a community meeting and has been made widely available to the public. The CHNA is intended to be used by hospitals, health care providers, social service organizations, government agencies, community organizations, businesses, county residents and other key stakeholders.

Process

The author of the CHNA was Dr. Pamela Brown. Dr. Brown is the Executive Director of the Anne Arundel County Partnership for Children, Youth and Families. She completed her Ph.D. in Educational Leadership at Florida Atlantic University. She is a University Research Reviewer and Dissertation Chair for the University of Phoenix specializing in qualitative case study methods. She is certified to conduct ethical research through the Collaborative Institutional Training Initiative at the University of Miami. She has been conducting community needs assessments for over 20 years.



The CHNA used quantitative and qualitative methods and was designed to be as comprehensive as feasible. No written comments on the previous CHNA were received to

be incorporated into this CHNA. A community meeting sponsored by the Healthy Anne Arundel Coalition to discuss and prioritize the CHNA findings was attended by approximately 40 community members, including county residents, health care and social service provider and representatives from schools, businesses and community organizations.

The quantitative portion of the CHNA consisted of a secondary data analysis of local, state and federal data sources. The Anne Arundel County Department of Health assisted with secondary data analysis. The CHNA includes estimates from hard to reach portions of the population, such as drug users, domestic violence victims, and homeless individuals. Data on these subpopulations primarily came from police reports, Emergency Department (ED) data, and the public school system. It only captures individuals who have come in contact with these services. Therefore, the CHNA may underestimate the true burden of some health issues within Anne Arundel County. Another limitation of the data in the report is that there is a delay between when secondary data is collected and made available.

Focus groups and key informant interviews were used to solicit the thoughts and opinions of diverse Anne Arundel County residents, health care providers, social service providers and community leaders. A shortcoming of the qualitative data is that not all community perspectives will be obtained, although we did our best to engage a diverse and representative sample.

A total of eleven focus groups were conducted. The groups included representation from:

- AAAMC and UM BWMC Emergency Department and Emergency Response personnel
- Low-income youth from public housing
- Behavioral health providers
- Domestic violence and sexual assault victims
- Seniors
- Hispanic community
- Human services providers and advocates
- Early childhood advocates
- Community health providers
- Aging and disabilities providers
- Pupil Personnel Workers
- Anne Arundel County Health Department senior staff
- Criminal justice system representatives

The twenty-six key informants that provided qualitative data for the report included:

- CEO, Anne Arundel Medical Center
- CEO, University of Maryland Baltimore Washington Medical Center
- Anne Arundel County Health Officer
- Executive Director, Anne Arundel County Mental Health Agency
- Director, Anne Arundel County Crisis Response
- Clinical Director, Anne Arundel County Mental Health Agency
- Domestic Violence Coordinator, Anne Arundel Medical Center
- County legislative leader
- Director, Department of Social Services
- Schools Superintendent
- Middle School Ambassador
- Three Domestic Violence victims
- Director, Anne Arundel County Department of Aging and Disabilities
- Hispanic Community leader
- Anne Arundel County Chief of Police
- Anne Arundel County Transportation Director
- County Executive
- County Administrative Officer
- Faith leader
- Public housing resident
- Formally homeless youth
- Executive Director, Community Health Agency
- Executive Director, YWCA
- Executive Director of Alternate Education for the public school system

The CHNA provided a detailed profile of Anne Arundel County and illustrated the social determinants of health that impact residents. The assessment identified a variety of community health needs including:

- Chronic Health Conditions
- Behavioral Health
- Maternal and Child Health
- Access to Health Care and Utilization
- Healthy and Safe Social Environments

The county-wide CHNA is available from UM BWMC's web site at www.umbwmc.org/communitybenefit and from the Healthy Anne Arundel Coalition's web site at

www.aahealth.org/healthyannearundel/chna. This report contains detailed narratives, tables, graphs and maps. Where possible, comparisons were made to state and national data and data was distilled by age, gender, race, ethnicity and zip code; however, not all data was published in the county-wide CHNA.

A summary of the county-wide CHNA findings is included in the next section, with additional commentary and analysis specific to UM BWMC.

Summary of CHNA Findings

Demographics

According to 2016 census estimates, the Anne Arundel County population is 537,565. The Hispanic population in Anne Arundel County is growing more significantly than all races/ethnicities, increasing 205% from 2000 to 2016.

	200	0	201	2010		.6	Percent Change 2010 - 2016
	Amount	%	Amount	%	Amount	%	%
Total	489,656	100	537,656	100	559,737	100%	14.3
Non-Hispanic Whites	390,519	79.8	405,456	75.4	393,514	70.3%	0.8
Other Races:	99,137	20.2	132,200	24.6	166,223	29.7%	27.9
Hispanic or Latino	12,902	2.6	32,902	6.1	39,402	7.9%	205.4
Black/African- American	65,755	13.4	83,484	15.5	87,090	15.6%	32.4
Other*	20,480	4.2	15,814	3	39,731	7.1%	94
* Includes: "American Indian and Alaskan Native", "Asian", "Native Hawaiian or other Pacific Islander", "Some							
other race", or "Two or more races". Therefore, the "White" and "Black" figures are those who were counted as							
"White alone" or "Black alone."							

Anne Arundel County Ethnic and Racial Composition (2000-2016)

U.S. Census Bureau, American Community Survey, 2016

Currently, 13.4% of Anne Arundel's population is 65 or older. This portion of the population is expected to increase until 2030. As such, seniors will have an increasing impact on county services, supports, resource allocation, and health care use. The number of Medicare beneficiaries is rising in the county as a result of the growing senior population. The county has served almost 3,000 new beneficiaries in the last three years. The number who are also eligible for Medicaid, due to low income, rose from 10.9 percent to 11.3 percent in three years.

The income gap between rich and poor in the county has widened since 2010. Anne Arundel County's median household income is \$99,652, which is 19% higher than Maryland and 65% more than the nation. Poverty is concentrated in the northern (near UM BWMC) and southern portions of the county. The highest percentage of poverty is in the ZIP Code that contains Brooklyn Park at a staggering 27.3 percent followed by Curtis Bay; both areas that border Baltimore City.

Selected Poverty Percentages by ZIP Code, 2016							
ZIP Code	Area	Poverty Percentage					
21225	Brooklyn Park	27.3%					
21226	Curtis Bay	16.6%					
21060	Glen Burnie (East)	7.9%					
21061	Glen Burnie (West)	9.2%					
	Anne Arundel County	5.8% (2017 estimates)					

US Census Bureau, American Community Survey, 2016 and 2017 Estimates

Social Determinants of Health

Social determinants of health can impact individual and community health. Social determinants of health include race and ethnicity, employment status and income level, education, housing quality, neighborhood safety, family and social supports, and sense of community belonging. Many demographic and health indicators associated with poorer health status and outcomes are found in the northern (near UM BWMC) and southern portions of the county, and parts of Annapolis.

	Rising Demographic, Socioeconomic, and Health Indicators by ZIP Code							
Anne Arundel County, 2017								
ZIP	Area	Poverty	Percent	Percent of	ED Visit	Percent Low	Preventable	Minority
Code		Percentage	0	Households	Rate per	Birth Weight	Hospitalization	Population
			School	on Snap	1,000	Infants	Rate per 1,000	
20711	Lothian	11.7%	13.2%	23.4%	389.7	8.4%	6.8	25.6%
20714	North Beach	10.6%	7.5%	8.6%	285.0	8.9%	<11	12.4%
20724	Laurel	3.8%	9.1%	4.2%	234.6	9.3%	2.4	64.6%
20751	Deale	10.8%	8.7%	5.4%	233.1	9.2%	4.6	7.1%
20758	Friendship	7.1%	3.9%	0.0%	562.4	8.8%	<11	7.1%
20765	Galesville	14.7%	20.2%	9.6%	352.8	6.3%	<11	22.5%
20776	Harwood	10.8%	7.6%	8.8%	293.1	4.4%	6.0	15.5%
20794	Jessup	7.9%	20.6%	11.8%	220.4	11.3%	2.9	52.5%
21060	Glen Burnie (East)	7.9%	13.7%	12.6%	406.5	8.0%	6.9	29.8%
21061	Glen Burnie (West)	9.2%	13.6%	12.8%	441.9	8.0%	5.5	45.0%
21090	Linthicum Heights	7.5%	10.1%	5.1%	270.5	6.9%	5.6	10.8%
21144	Severn	7.9%	8.2%	10.4%	289.2	9.2%	3.5	51.7%
21225	Brooklyn	27.3%	20.1%	32.6%	858.2	9.9%	8.9	59.4%
21226	Curtis Bay	16.6%	15.8%	16.8%	509.6	8.7%	6.6	26.9%
21401	Annapolis	7.9%	7.2%	8.9%	364.5	7.7%	5.4	31.5%
21403	Eastport	6.9%	9.8%	6.9%	331.8	7.5%	4.4	37.5%
	Anne Arundel	6.1%	8.1%	7.0%	340.0	7.7%	4.6	29.7%

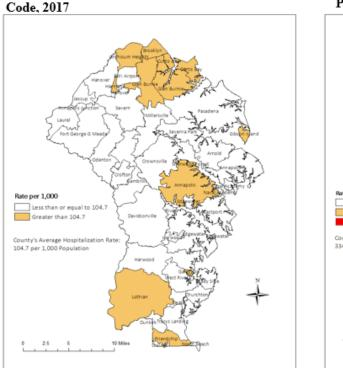
Rising Demographic, Socioeconomic and Health Indicators by Selected ZIP Codes, 2013

* Red Shading= Higher than County Average

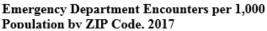
** Green Shading = UM BWMC Service Area

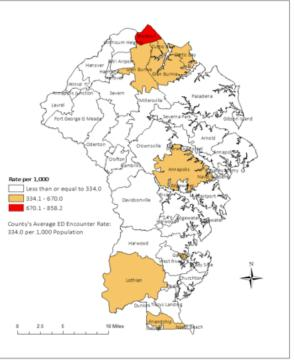
US Census American Community Survey 5 year estimates, 2012-2016; Maryland Health Services Cost Review Outpatient Files, 2017

When patterns of hospitalization and Emergency Department visits are examined by ZIP code they generally reflect the social determinants illustrated above. ZIP code 21225, which contains Brooklyn Park, has the highest hospitalization and emergency department visit in the county.



Hospitalization Rate per 1,000 Population by ZIP





There are a variety of needs concerning social determinants of health. There is a lack of public transportation throughout Anne Arundel County, and the operating bus routes have limited hours. This is especially an issue for the county's low-income and elderly residents. Limited transportation affects residents' ability to access health care services and their educational and employment options. Thirteen percent of county residents live in areas considered food deserts and don't have ready access to healthy eating options which contributes to higher levels of obesity and associated chronic health conditions such as diabetes. Affordable, quality child care is in scarce supply. There is limited affordable housing in the county, and homelessness has been increasing. The amount of money spent on housing limits the funds available for meeting other personal needs, including health care, healthy food, and opportunities for physical activity and recreational activities that can reduce stress.

Health Care Access and Utilization

Anne Arundel County is served by two major hospitals: University of Maryland Baltimore Washington Medical Center (UM BWMC) in Glen Burnie and Anne Arundel Medical Center (AAMC) in Annapolis. Both hospitals are affiliated with academic medical centers, which offer advantages to patients requiring highly-specialized tertiary care. MedStar Harbor Hospital, which is located just north of the county line in Baltimore City, also serves county residents. However, the medical-surgical services available at Harbor Hospital have been declining over recent years, although an inpatient Behavioral Health service was added.

Additionally, there are four Federally Qualified Health Centers (FQHCs) that serve county residents: Chase Brexton Health Care (Glen Burnie), Total Health Care (Odenton), Family Health Centers of Baltimore (Brooklyn neighborhood of Baltimore City), and Owensville Primary Care (West River area in South County). Chase Brexton Health Care is located across the street from UM BWMC and we have a formal partnership agreement with them. We also collaborate with Total Health Care.

The Anne Arundel County Department of Health offers a range of physical and behavioral health services at five clinic sites. The Anne Arundel County Mental Health Agency, Inc. provides a wide range of mental health services to Medicaid recipients and other low-income and uninsured county residents who meet certain criteria. Other health care services available in the county include primary care practices, outpatient specialty care, community clinics, urgent care facilities and retail store-based health clinics.

Financial Assistance and Medicaid Enrollment

Many providers of health care offer financial assistance. All hospitals in Maryland have financial assistance policies that provide medically necessary services to all people regardless of their ability to pay. Depending on their circumstances, patients can receive coverage for up to 100% of their medically necessary care. Payment plans are also available. FQHCs, community clinics and governmental providers offer services on a sliding scale or free basis. Assistance with enrolling in publicly funded entitlement programs and health insurance plans through the state health benefit exchange are available from the hospitals, county health departments, social service agencies and the Maryland Health Connection. However, it is important to note that not all health care providers, particularly behavioral health providers, accept all insurance plans or self-pay patients.

In Maryland, under the Affordable Care Act (ACA), persons whose income is up to 138% of the poverty level are eligible for Medicaid. The number of Medicaid enrollments increased from 84,616 in 2014 to 93,425 in May 2018, a ten percent increase. However, there are still many primary care providers who do not accept Medicare/Medicaid. In addition, a small percentage of county residents such as undocumented people, those not enrolled in Medicaid despite being eligible, and people opting to pay the annual penalty instead of purchasing insurance will remain uninsured.

Health Care Provider Access

Access to primary care physicians, dentists, and mental health services are demonstrated needs within the county. Having a primary care provider reduces nonfinancial barriers to obtaining care, facilitates access to services, and increases the frequency of contacts with health care providers. Without a primary care provider, people have more difficulty obtaining prescriptions and attending necessary appointments.

Primary Care Physicians, Dentists and Mental Health Providers Anne Arundel County, Maryland									
Anne ArundelAnne ArundelMaryland RatioTop U.S. CountiesCounty TotalCounty Ratio(90th percentile)									
Primary Care Physicians (2018)	386	1,450:1	1,140:1	1,030:1					
Dentists (2018)	378	1,480:1	1,320:1	1,280:1					
Mental health providers (2018)	861	650:1	460:1	330:1					

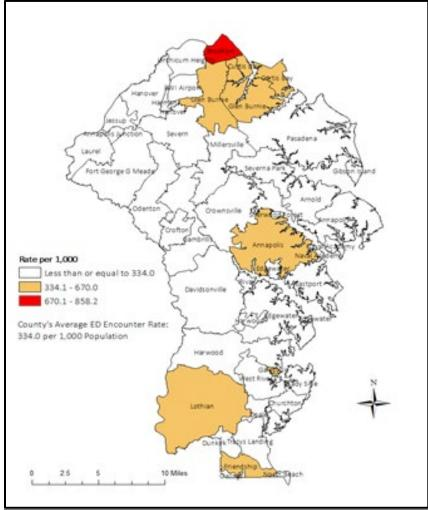
Primary Care Physicians, Dentists and Mental Health Providers in Anne Arundel County (2018)

County Health Rankings, Anne Arundel County Department of Health, 2018,

Emergency Department and Hospital Utilization

In 2016, 9.6 percent of Emergency Department visits were by uninsured residents. Although not all visits to the Emergency Department are avoidable, care in lower level settings for some conditions, such as diabetes and hypertension, can potentially reduce the number of visits, thereby reducing costs and increasing the quality of care.





In 2017 there were 59, 277 hospital stays in Anne Arundel County; a rate of 104.3 stays per thousand population. The hospitalization rate increased with age from 68.7 hospitalizations per 1,000 population among 0–18 year olds, to 262.5 hospitalizations per 1,000 population among those aged 65 years and over. (Note: This data only includes Anne Arundel County residents admitted to hospitals in Maryland.)

Inpatient Hospitalizations			
Anne Arundel County 2017			
	Number	Rate per 1,000	
Total Hospitalizations	59,277	104.3	
Age			
0 to 18 Years	9,763	68.7	
19 to 39 Years	12,917	83.3	
40 to 64 Years	16,607	84.9	
65 Years and Over	19,990	262.5	
Sex			
Male	25,656	92.7	
Female	33,621	118.8	
Race/Ethnicity			
White, NH	38,719	96.9	
Black, NH	11,747	132.5	
Asian, NH	1,271	62.1	
Hispanic (Any Race)	3,368	84.7	

Inpatient Hospitalizations in Anne Arundel County, 2017

Anne Arundel County Department of Health, 2017

The rate changes depending on ZIP code. The ZIP Code containing Brooklyn Park has the highest rate of hospitalization at 163.9 per 1,000 residents. The Glen Burnie rates are also notable when population density is considered. These three zip codes are in UM BWMC's service area. Lack of access to primary care, multiple health issues presenting at the same time, poverty, unhealthy food and lack of medication management were reasons given for the high rates.

Inpatient Hospitalizations by ZIP Code, Anne Arundel County, 2017

Inpatient Hospitalizations by ZIP Code Anne Arundel County 2017				
Town	Zip Code	Number	Rate per 1,000	
Brooklyn	21225	2396	169.3	
Curtis Bay	21226	555	126.4	
Friendship	20758	66	155.3	
Galesville	20765	53	147.2	
Glen Burnie (East)	21060	4307	133.9	
Glen Burnie (West)	21061	6717	123.8	

Anne Arundel County Department of Health, 2018

Health Indicators

Leading Causes of Death

In 2016, there were 4,380 deaths in Anne Arundel County, and life expectancy was 79.6 years. Accidental (unintentional injury) deaths rose to the fourth leading cause of death driven by increases in opioid overdose deaths. Cancer was the leading cause of death, although these number have seen a 1 percent decrease since 2013. Overweight and obesity continue to drive poor health outcomes for the county, including secondary issues such as diabetes. Diabetes was the sixth leading cause of death.

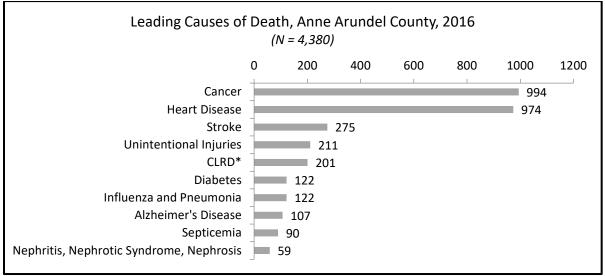


Figure 7: Leading Causes of Death, Anne Arundel County (2016)

Maryland Department of Health, Vital Statistics Administration, 2016

Heart disease accounts for 22 percent or 974 of all county deaths as of 2016. That number has risen almost 10 percent since 2013. Age-adjusted death rates for coronary heart disease decreased for Blacks and Whites between 2013 and 2016. While Blacks still have the highest death rates in the county per 100,000 residents, that number decreased by 18 percent in just three years. The decrease for Whites was only 8 percent.

Chronic Health Conditions

Several chronic somatic health conditions were identified in the CHNA as community health needs including cardiovascular disease, cancer, diabetes and respiratory disease. Overweight and obesity are risk factors for many chronic health conditions was also identified as a community health problem.

Overweight and obesity are determined using weight and height to determine a BMI or "body mass index" measure. Between 2012 and 2016, the percent of overweight adults (Body Mass Index of 25 to 29.9) 18 years and older in Anne Arundel County rose slightly from 36.7 percent to 37.2 percent while the state average fell. The percent of county residents who are classified as obese (Body Mass Index 30 and over) also rose from 27 to 31 percent, as did the state average. Many factors play a role in weight including low income, lifestyle, surrounding environment, access to healthy food, genetics and certain diseases. Obesity is prevalent in low income families in the county for a variety of reason: their neighborhoods often lack full-service grocery stores and farmers' markets, healthy food can be more

expensive, there is no transportation to get to a supermarket, there is a greater availability of fast food restaurants selling cheap, filling food, and there are fewer recreational facilities for exercise. The streets may be unsafe and there is little for children to do.

Smoking is associated with an increased risk of heart disease, stroke, lung and other types of cancers, and chronic lung diseases (Centers for Disease Control, 2018.) The rate of adult tobacco use has continued to drop in the county and is now equal to the state and less than the nation. According to the 2016 Middle School Risk Behavior Survey, cigarette smoking by Anne Arundel Middle School students is trending significantly downwards. However, many participants commented on the increased use of e-cigarettes and vaping, in and outside of the school gates.

UM BWMC clinical staff have identified cardiovascular disease, cancer, diabetes, and respiratory disease as a particular concern to the UM BWMC service area. These diagnoses have a significant contribution to Emergency Department utilization, hospital admissions, and hospital readmissions. Co-morbid chronic conditions are common in the hospital's patient population.

Senior Health

Most seniors have at least one chronic health condition, and many have multiple conditions. The top five conditions seniors suffer from are hypertension, hyperlipidemia, arthritis, ischemic heart disease and diabetes (Administration on Aging Administration for Community Living, 2018).

When parents and/or caregivers of the elderly lack the ability or the dollars to care for an aging family member, the Emergency Department may be the only option to achieve some respite. When family members are unable to care for their relative, or are absent or non-existent, some entity or professional has to become the guardian for that person. Hospital and Emergency Department employees may apply for guardianship of the patient so that decisions can be made about their living arrangements and future care, although the process to obtain guardianship through the court system can take months. As one CHNA participant commented, "We're seeing a lot more respite care. We're seeing a lot more care management cases where a person may be in the Emergency Department for weeks on end. We've seen guardianship cases when patients are in the hospital for months, taking up a bed for no reason when there is no medical indication that they need to be here, but they need to be somewhere safe."

Behavioral Health

The rise in behavioral health issues for every age group, and the lack of appropriate services and service providers (e.g. psychiatrists, crisis beds, residential services), were the major concerns for all participants in the needs assessment. These issues are exacerbated by providers who don't accept Medicaid and Medicare, and patients with inadequate health insurance, or no insurance at all. Participants in this needs assessment shared many opinions as to why mental health issues are increasing including, poverty, isolation, social media, increasing societal violence, the fast pace of a technological world and the reduction of stigma around mental health services.

Emergency Department Utilization

The County's hospital Emergency Departments are often the receiving facilities for behavioral health issues. In 2017, there were 12,446 behavioral health encounters; mood disorders accounted for 26.3 percent of those and over 38 percent were alcohol or substance abuse related.

	ED Encounters for Behavioral Health Conditions Anne Arundel County 2017		
	Condition	Frequency	Percent
1	Mood Disorders	3,277	26.3
2	Alcohol-Related Disorders	2,546	20.8
3	Substance-Related Disorders	2,212	17.8
4	Anxiety Disorders	1,654	13.3
5	Suicide and Intentional Self-Inflicted Injuries	724	5.8
6	Schizophrenia and Other Psychotic Disorders	655	5.3
7	Attention-Deficit Conduct and Disruptive Behavior Disorders	379	3.1
8	Delirium Dementia and Amnestic and Other Cognitive Disorders	348	2.8
9	Adjustment Disorders	295	2.4
10	Miscellaneous Mental Health Disorders	112	0.9
	Total	12,446	

ED Encounters for Behavioral Health Conditions in Anne Arundel County (2017)

Anne Arundel County Department of Health, 2018

Early Childhood and School-Aged Youth

The availability of affordable, quality child care was identified as a significant issue.

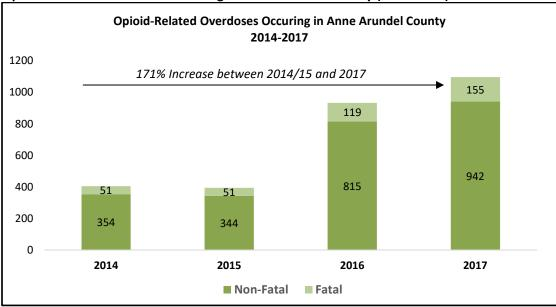
Increased behavioral issues in the birth to five early childhood population are causing widespread concern in every system. Behavioral problems in children as young as two years old are disrupting child care facilities including Early Head Start and Head Start. Professionals are divided as to the cause of this increase but they all agree that this is a new phenomenon unrelated to income. Many suggested the use of social media by parents and young children is leading to huge deficits in social and emotional skills. Some serious mental health issues are surfacing earlier; often co-occurring with developmental issues such as autism. The number of crisis interventions in the public school system for social and emotional issues has doubled since 2013, reaching close to 5,000 during the 2016-2017 school year.

As of 2016, the Anne Arundel County youth suicide rate was 7.8 per 100,000, an increase compared to the rate of 5.3 per 100,000 in 2012. The Centers for Disease Control and Prevention (CDC) estimates that for each youth suicide, there are 25 suicide attempts. Between 2012 and 2016, there were 1,306 Emergency Department encounters in Maryland hospitals for suicide attempts by Anne Arundel County youth aged 10 to 24 years, an average of 261 per year.

Opioid Overdoses

Prescription opioid addiction is now a major public health crisis. Although Anne Arundel County is the fifth largest county in the state in terms of population, it has the third highest rate of prescription opioid related deaths as of 2017. In 2017, Anne Arundel County police reported almost 1,100 opioid-related overdoses occurring, a 171 percent increase since 2014. The rate of fatal overdoses continues to

increase, driven by the introduction of fentanyl into the community. Fentanyl-related deaths in the county have increased significantly since 2013 and surpassed heroin related deaths through 2017. As with many other county issues, geography plays a part with the majority of overdoses occur in North County and Annapolis.



Opioid-Related Overdoses Occurring in Anne Arundel County (2014-2017)

The current opioid crisis has many victims. The number of newborns assessed positive for substances in their systems, including methadone, According to all participants, the children of opioid victims are traumatized and ashamed. Several suggested we need narcotics support groups for teen family members. Young children born into homes where heroin is used may be neglected, has risen 144 percent since 2014 from 74 to 181 (Department of Social Services, 2018).

Maternal and Child Health

The infant mortality rate in Anne Arundel County between 2010 and 2014 was 5.5 deaths per 1,000 live births which is lower than both the United States (6.0 deaths per 1,000 live births) and Maryland (6.6 deaths per 1,000 live births) during the same period. Although the overall infant mortality rate is lower for the county than the state average, disparities exist when stratifying the data by race and ethnicity. Blacks have the highest infant mortality rate in the county (11.2 deaths per 1,000 live births) compared to 5.3 deaths and 4.0 deaths per 1,000 births for Hispanics and Whites respectively.

Infant Deaths and Infant Mortality Rat	tes by Race and Ethnicity, Anne	Arundel County, 2010-2014
Pace/Ethnicity	Number of Infant Deaths	Infant Mortality Pata

Race/Ethnicity	Number of Infant Deaths	Infant Mortality Rate
White, Non-Hispanic	89	4.0
Black, Non-Hispanic	68	11.2
Hispanic, Any Race	22	5.3

Source: Maryland Department of Health and Mental Hygiene Vital Statistics Administration, 2013

Note: In 2017, there were 117 Persons with 2 or more overdoses. *Anne Arundel County Police Department, 2018*

Low birth weight (less than 2,500 grams) is the single most important factor affecting neonatal mortality (newborn infants up to 28 days old) and a significant determinant of post neonatal mortality (newborn infant between 28 and 364 days old). Low birth weight infants run the risk of developing health issues ranging from respiratory disorders to neurodevelopmental disabilities. In Anne Arundel County, the percentage of low birth weight babies is dropping slowly and is less than the state average at 8.7%. However, there are several ZIP codes concentrated in the northern part of the county where the percentage of low birth weight infants is much higher than the overall county average of 7.9%, especially in Brooklyn, Severn, Laurel, Glen Burnie (West), Hanover, Millersville, and Jessup. Five of these zip codes within UM BWMC's service area.

Social Environment and Violence in the Community

Many participants in this needs assessment lamented the lack of sports and recreation opportunities for children, youth and adults across the county. Parents from every race, ethnicity and income level decried the lack of "active things to do" for children and youth. While some communities have a recreation center for youth, many do not.

Social media, including the active use of smart phones and tablets, is a major concern for residents and professionals in every area of the county. Several suggested that the ease of electronic access to pornography for very young children is linked to rising child on child sexual abuse within the school system. The constant access to electronic information is impacting every age group and demographic: Increases in bullying, suicide and suicidal ideation for youth, have been linked to the constant use of social media apps such as Instagram and Snapchat. Youth in low income communities are emulating international gang members, their colors and lifestyles by following their on-line presence. Body language, eye contact and social behavior of every kind is now lessened by the isolation of cell phone use. Video-gaming is replacing outdoor sports and recreation, and it is addictive.

All participants commented on the increase in the use of social media for adults. Some commented on the isolation it causes and the need to look at every experience through the lens of a photo for Facebook. As one professional said. Others linked the use of social media and rapid electronic communication with rising rates of drug use, depression and anxiety.

Anne Arundel County Police Department tracks domestic violence statistics. The data shows an upward trend although there was a dip in numbers for the 2015-2016 year. The statistics for the 2018 year are alarming. The numbers for the six month period are almost as high as for the previous 12 months, with slightly over 1000 assaults. These statistics confirm anecdotal data from police, schools and hospital personnel who all reported a notable increase in domestic violence over the same period.

The CHNA also identified rising youth gang activity, particularly in the Annapolis area and the western part of the County.

In 2018, the county's Child Advocacy Center investigated 326 sexual abuse cases, of which seven were for sexual assault (Anne Arundel County Department of Social Services, 2018). Respondents noted a large increase in the number of child on child sexual assaults that are being reported by the school system and other agencies.

The 50-mile radius surrounding BWI airport is becoming known as the third-most-lucrative area in the nation for trafficking in people (Maryland Human Trafficking Taskforce, 2018.) Anne Arundel County

Police Department tracks the number of sex trafficking incidents for the county. While the numbers were stable between 2015 and 2017, data for the first 6 months of 2018 are showing an almost 100 percent increase in cases, with 18 cases during those six months. UM BWMC has identifies and treated sex trafficking victims in its Emergency Department.

The Environment

The 2016 State of the Bay Report from the Chesapeake Bay Foundation showed that each of the three indicator categories—pollution, habitat, and fisheries have improved since 2014. However, despite many efforts by federal, state, and local governments and other interested parties, pollution in the Bay does not meet existing water quality standards. All of the county's waterways are considered "impaired" because of excessive levels of major contaminants, which are largely a result of untreated storm water runoff.

Air quality is another issue for the county. Anne Arundel was given an F by the American Lung Association in 2018 for an average of 13 high ozone days, a reduction from the 2013 rate of 23 days. High ozone causes respiratory harm (e.g. worsened asthma, worsened COPD, inflammation,) can cause cardiovascular harm (e.g. heart attacks, strokes, heart disease, congestive heart failure) and may cause harm to the central nervous system.

Impact of Community Health Initiatives Since the Previous CHNA

UM BWMC's last CHNA, conducted in FY16, identified the following community health improvement priorities:

- Chronic Health Conditions
- Behavioral Health
- Maternal and Child Health
- Access to Health Care and Utilization
- Community Support

A CHNA conducted in FY13, identified the following community health improvement priorities:

- Chronic Disease (Obesity, Heart Disease, Diabetes & Cancer)
- Violence Prevention
- Healthy Babies
- Influenza Education and Prevention
- Access to Healthy Food and Healthy Food Education

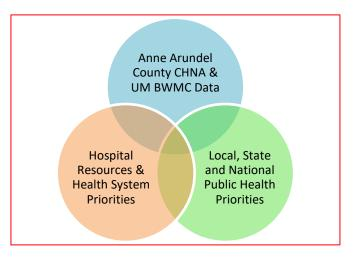
The priorities from the FY16 CHNA overlap with the community health needs and improvement priorities identified by the most current CHNA. During the past three years considerable work was undertaken by UM BWMC to address these significant priorities. Each year, state and federal reports described the actions UM BWMC undertook and the resources that we committed to community health improvement initiatives that met applicable guidelines related to community benefit. Process measures related to the number of participants reached and partnerships developed and program-specific short term outcomes were tracked, measured and reported. In FY16-18, UM BWMC dedicated over \$74 million to community benefit initiatives that reached more than 26,000 people.

The similarity between the health improvement priorities identified through the FY13, FY16 and FY19 CHNAs demonstrate the difficulty in measuring the long-term impact of the community health improvement initiatives at the population level. Many indicators, such as cancer incidence and mortality rates, are the result of long term health status, behaviors, policies and environmental factors. It can take years and even decades to see significant and sustained progress. As focus groups participants acknowledged, there is no quick fix for eliminating chronic disease risk factors, and significant behavior changes might take a generation. Also, there is often a delay between when population-level quantitative data is available.

Qualitative feedback obtained from the focus groups and stakeholder interviews provided "real time" feedback on our efforts. Although these respondents have seen progress in partnership development, and collaborative initiatives, improved access to health care, and new initiatives to improve care coordination and transitions of care, there was also consensus that much work remains to be done.

Section 2: Prioritization of Community Health Needs

UM BWMC took a multi-pronged approach to prioritizing our local community health needs. This approach helped to assure that our community benefit implementation plan addressed the most significant needs identified in the CHNA while also being aligned with UMMS community health improvement initiatives and national, state and local public health priorities. The plan was also developed to be responsive to Maryland's health system transformation, including the increased focus on population health and community partnerships. This approach also helped to assure that we had the necessary infrastructure and resources to successfully implement our Community Benefit Implementation Plan.



Process

Our process included:

- Convening a Community Benefit Implementation Planning Committee to develop the Community Benefit Implementation Plan. This committee included UM BWMC clinical and administrative leadership.
- Reviewing CHNA data and UM BWMC Emergency Department, inpatient and ambulatory utilization data to inform the plan development.
- Reviewing community health improvement priorities identified during UMMS Community Health Improvement Retreats.
- Reviewing the Maryland State Health Improvement Process (SHIP) priorities established as being important to improving the health status of all Marylanders (these are aligned with Healthy People 2020 national goals) and considering additional public health priorities identified by county, state and national governments and health organizations.
- Identifying the infrastructure, staffing, clinical expertise and other resources at UM BWMC and in the community to support the successful implementation of community benefit strategies.
- Refining the plan with input from executive UM BWMC and UMMS leadership.
- Formally adopting the CHNA and Community Benefit Implementation Plan for FY19-21 by both the UM BWMC Community Benefit Board and the UM BWMC Board of Directors.

UM BWMC's Selected Community Benefit Priorities

This process resulted in the following community benefit strategic priorities being identified for UM BWMC's Community Benefit Implementation Plan.

- Chronic Health Conditions (Cancer, Cardiovascular Disease, Diabetes, Obesity/Overweight, Chronic Lower Respiratory Diseasesⁱ)
- Behavioral Health
- Maternal and Child Health
- Health Care Access and Utilization
- Healthy and Safe Social Environments

An overarching theme is the reduction of health disparities among vulnerable populations.

The table below illustrates the synergies between UM BWMC, local, state and national priorities:

UM BWMC Community Benefit	Healthy Anne Arundel Priority	Maryland SHIP Priority
Priority	(Local Health Improvement	(aligned with Healthy People
	Coalition priority)	2020 National Goals)
Chronic Health Conditions	Obesity Prevention – selected	Healthy Living
(Cancer, Cardiovascular	because it a major contributing	(healthy weight, physical
Disease, Diabetes,	factor to several chronic health	activity, tobacco cessation, life
Obesity/Overweight, Chronic	conditions (diabetes, heart	expectancy)
Lower Respiratory Diseases)	disease, cancer)	Quality Preventive Care
		(mortality rates for cancer and
		heart disease)
Behavioral Health	Prevention and Management of	Healthy Communities
	Behavioral Health Conditions	(child maltreatment, domestic
		violence, suicide)
Maternal and Child Health	This is not an identified HAAC	Healthy Beginnings
	priority since it is being	(early prenatal care, low birth
	addressed by the county's Fetal	weight, sudden unexpected
	and Infant Mortality Review	infant death rate, infant death
	Community Action Team.	rate)
Health Care Access and	Access to Care	Access to Health Care
Utilization		(persons with a primary care
		provider, uninsured ED visits)
		Quality Preventive Care
		(ED visit rates for ambulatory
		sensitive conditions, annual
		seasonal influenza vaccinations)
		Quality Preventive Care
		(cancer mortality rate drug-
		induced death rate, mortality
		rates for cancer and heart
		disease)
Healthy and Safe Social	Vision of "Healthy County,	Vision of "Healthier Maryland"
Environments	Healthy People"	

Alignment of UM BWMC Community Benefit Priorities with Public Health Priorities

Within these priority areas, a number of potential health improvement strategies have been identified (as described in Section 4) to address community needs. Some of the strategies are the continuation or expansion of existing community benefit activities. Existing programs will be enhanced and expanded through new partnerships to expand their reach in the community, with an emphasis on reaching vulnerable populations. Other strategies are new initiatives that will be planned and implemented to address community needs.

The role UM BWMC will take in each implementation strategy will depend on a number of factors. Depending on the specific activity, UM BWMC will either take a leadership role, collaborating role or supportive role. When taking on a leadership role, UM BWMC will provide the leadership and devote the necessary resources to assure the success of the activity or initiative. Resources can include staff time and expertise, financial allocations, in-kind contributions. When serving in a partner role, UM BWMC will collaborate with other organizations to provide the leadership and/or resources for the activity or initiative. In a supportive role, UM BWMC recognizes the contribution to health and importance to the community, but does not have the organizational strengths or available resources to take on a key leadership or partnership role. In these instances, UM BWMC will provide assistance as resources are available.

Community Health Needs Not Selected as Community Benefit Priorities

Lack of affordable dental services, environmental health concerns, transportation barriers are community health needs identified through the CHNA not directly being addressed by UM BWMC. UM BWMC will support the advancement of community health improvement initiatives in these areas as feasible.

UM BWMC does not provide routine dental care at this time, but we do refer patients to low-cost dental clinics for care. We subsidize oral surgery on-call services and have oral surgeons on our medical staff. UM BWMC partners with the Anne Arundel County Department of Health to divert dental patients presenting to the ED to providers in the community. Patients will be treated within 24-48 hours of their ED visit. Care coordination will be provided to prevent repeat ED visits. UM BWMC is supportive of this grant application and will assist with grant implementation, if awarded.

Environmental health concerns are being addressed by the Anne Arundel County Department of Health's Bureau of Environmental Health Services and other local environmental advocacy organizations.

Public transportation is not in the scope of services that UM BWMC can provide as a hospital; however, we do provide some transportation assistance through our care management program and our Transitional Care Center. We also provide transportation assistance for participants in our Stork's Nest prenatal education program. Anne Arundel and surrounding county governments are collaborating to expand access to public transportation in the Central Maryland region.

Other needs identified in the CHNA included affordable housing and affordable, quality child care. UM BWMC will support these priorities through participation in economic development initiatives and health professions training designed to help improve socioeconomic wellbeing of individuals and the local community.

ⁱ Chronic lower respiratory diseases include chronic obstructive pulmonary disease and asthma.



Community Benefit Implementation Plan Fiscal Years 2019-2021

Approved by the UM BWMC Board Community Benefit Committee: June 10, 2019

Approved by the Executive Committee of the UM BWMC Board of Directors: June 17, 2019

Published: June 18, 2019

University of Maryland Baltimore Washington Medical Center 301 Hospital Drive Glen Burnie, MD 21061 www.umbwmc.org

Table of Contents

Section 1: Introduction
UM BWMC Mission, Vision and Values4
Community Benefit Overview5
Community Benefit Operations & Oversight7
Section 2: Prioritization of Community Health Needs
Process11
UM BWMC's Selected Community Benefit Priorities12
Community Health Needs Not Selected as Community Benefit Priorities13
Section 3: Community Benefit Implementation Plan14
Priority: Chronic Health Conditions15
Priority: Behavioral Health17
Priority: Maternal and Child Health18
Priority: Health Care Access and Utilization20
Priority: Healthy and Safe Social Environments22
Section 4: Community Benefit Annual Reporting
Section 5: Conclusion
Appendix A: Financial Assistance Policy Summary26
Appendix B: Sample Community Benefit Partner List

Section 1: Introduction

University of Maryland Baltimore Washington Medical Center's (UM BWMC) mission is to provide the highest quality health care services to the communities we serve. We provide emergency, inpatient and outpatient services in more than sixty specialties. In addition to clinical care, we offer a variety of community benefit activities. Community benefits are programs or activities that promote health, increase access to health care services or improve the well-being of the community. Our clinical and community benefit programs and services are developed in response to an assessment of community health needs, analysis of hospital-specific data and feedback from our patients and their families, medical staff and community partners.

This plan summarizes the findings of our recently completed community health needs assessment (CHNA), and describes the process we took to prioritize our community's health needs. UM BWMC's goals, strategies, and partnerships for improving the health of the communities we serve are detailed in this document. In addition, this plan describes our alignment with local, state and national health improvement priorities and health system transformation initiatives. This plan also explains our structure for assuring that our community benefit program has the appropriate guidance, oversight and resources to support the successful implementation of this plan and the reporting of progress.

Our Community Benefit Implementation Plan for FY19-21 addresses these community health improvement priorities:

- Chronic Health Conditions (Cancer, Cardiovascular Disease, Diabetes, Obesity/Overweight)
- Behavioral Health
- Maternal and Child Health
- Health Care Access and Utilization
- Healthy and Safe Communities

Our community benefit programming includes:

- community outreach and health education services to provide people with the education and tools to lead healthier lives
- screenings so that people can be diagnosed with health problems when they are most treatable
- support groups for patients and their families
- financial assistance to those who could not otherwise afford health care services
- provider subsidies to increase access to care
- health care workforce development
- partnership development and other community building activities

UM BWMC is pleased to present our Community Benefit Implementation Plan. At UM BWMC we truly believe that community benefit is an investment in the communities and people we serve. For more information about our community benefit activities, please visit www.umbwmc.org/community-benefit, send an email to bwmcpr@umm.edu or call 410-553-8103.

UM BWMC Mission, Vision and Values

Vision Statement:

To be the preferred regional medical center through nationally recognized quality, personalized service and outstanding people.

Mission Statement:

The mission of University of Maryland Baltimore Washington Medical Center is to provide the highest quality healthcare services to the communities we serve.



Values:

Communication - That which is proactive, timely, thorough and understood as an essential thread to teamwork and excellence in patient care and service.

Accountability - Is demonstrated through our integrity, ownership and action to the care and service of our patients, families and creating a healthy work environment.

Respect - Our actions (of omission and commission) reflect the respect and dignity our patients, their families and all UM BWMC associates deserve.

Excellence - In the compassionate and empathetic care, service and support of our patients and their families, our colleagues and our service.



Community Benefit Overview

Definition of Community Benefitⁱ

A community benefit is a planned, organized, and measured approach, by a non-profit health care organization, to meet identified community health needs within its service area. It most often requires collaboration with other non-profit and public organizations within the community in determining the health needs of its residents. Such planning relies on the use of objective data and information to determine community needs, and the impact of the organization's participation on those needs.

Community benefits respond to an identified community need, and meet the following criteria:

- Ultimately improve the health status and well-being of specific populations in the organization's service area who are known to have difficulty accessing care and/or who have chronic needs;
- Generate a low or negative margin;
- Are not provided for marketing purposes; and/or
- The service or programs would likely be discontinued if the decision were made on a purely financial basis.

Community Benefit Service Area

UM BWMC considers our Community Benefit Service Area (CBSA) to be the Anne Arundel County portions of our primary and secondary service areas as defined by our Global Budget Revenue Agreement with the Maryland Health Services Cost Review Commission. These zip codes include:

21060- Glen Burnie	Primary Service Area
21061- Glen Burnie	Primary Service Area
21122- Pasadena	Primary Service Area
21144- Severn	Primary Service Area
21225- Brooklyn	Primary Service Area
21054- Gambrills	Secondary Service Area
21076- Hanover	Secondary Service Area
21090- Linthicum Heights	Secondary Service Area
21108- Millersville	Secondary Service Area
21113- Odenton	Secondary Service Area
21146- Severna Park	Secondary Service Area

The primary service area surrounding UM BWMC where most of our discharges originate from has some of the most vulnerable, high-risk residents in Anne Arundel County based on socioeconomic and health data. We make concerted efforts to reach vulnerable, at-risk populations, including the uninsured, racial/ethnic minorities, persons with risky health behaviors (e.g. smoking), and people with chronic health conditions (e.g. diabetes, cancer). Zip codes in our secondary service area have more localized pockets of community health needs.

We have leadership roles in county-wide collaborative population health initiatives such as the Healthy Anne Arundel Coalition (local health improvement coalition), Bay Area Transformation Partnership between UM BWMC and Anne Arundel Medical Center, and the Opioid Action Task Force.

Community Benefit as a UM BWMC Strategy Priority

UM BWMC's Strategic Goals for FY20-24 are listed below along with some of the strategies related to our community benefit program.

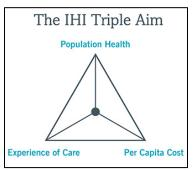
- Exceptional Quality, Safety & Patient Experience
 - Community Benefit offerings that are aligned with UM BWMC patient conditions (e.g. diabetes education)
 - Support Groups for patients and families
- Ease of Access to Care for Our Community
 - Physician Subsidies for Primary Care, Women's Health, Transitional Care and Behavioral Health
 - Health screenings and flu shots
- Innovative and Effective Organization
 - o Alignment between strategic planning, community outreach and marketing
 - Activities with no net community benefit expense Bay Area Transformation Partnership, Grants
- Highly Engaged Associates
 - Volunteers for community-based activities
- Consistently Strong Financial Results
 - Charity Care enrollment assistance

Note: Similar goals and related community benefit initiatives were included in the hospital FY15-19 Strategic Plan.

Alignment of Community Benefit with Local and State Initiatives for Population Health Improvement

UM BWMC's Community Benefit Implementation Plan is aligned with Maryland's Medicare Waiver/All-Payer and Total Cost of Care model and the Institute for Healthcare Improvement's "Triple Aim" of improving the patient experience of care, improving the health of populations, and reducing the per capita cost of health care.

The second phase of Maryland's Medicare Wavier, effective January 1, 2019, focuses on the Total Cost of Care, not just hospital costs. UM BWMC's Community Benefit initiatives focus on health outreach and



education to help prevent and manage chronic health conditions in the least restrictive setting order to help people live healthier lives and keep them in their community settings.

Our plan is aligned with the Maryland Department of Health's State Health Improvement Process (SHIP) and the Maryland Health Services Cost Review Commission's Regional Health System Transformation grant program to. Our plan includes public health priorities that are also identified by the SHIP as important to improving the health of all Marylanders.

UM BWMC's Community Benefit Implementation Plan incorporates the Maryland Department of Health State Health Improvement Process (SHIP) framework. UM BWMC serves as Co-Vice Chair of the Healthy Anne Arundel



Coalition, the local health improvement coalition (LHIC) established as part of the SHIP.

The Anne Arundel County Community Health Needs Assessment used to develop this plan was conducted under the auspices of the Healthy Anne Arundel Coalition with leadership from UM BWMC, Anne Arundel Medical Center and several Anne Arundel County government agencies.

The alignment of these priorities is discussed in greater detail in Section 3: Prioritization of Community Health Needs.

External Partnerships for Community Benefit

UM BWMC collaborates with numerous external partners for Community Benefit planning and implementation. These external partnerships were also cited in our Strategic Transformation plan as essential to improving population health. UM BWMC works with many county government agencies including the Anne Arundel County Departments of Health, Aging and Disabilities, Recreation and Parks, and Social Services, the Office of Community and Constituent Services, and Anne Arundel County Public Schools. We collaborate with Anne Arundel Medical Center, MedStar Harbor Hospital, Federally Qualified Health Centers (Chase Brexton Health Care, Total Health Care) and primary care, behavioral health, specialty and post-acute care providers. Most importantly, we partner with local community and faith based organizations such as Maryland Health Care for All, March of Dimes Maryland Chapter, Zeta Phi Beta Sorority – Rho Eta Zeta Chapter, Safe Sitter, Inc., American Red Cross, American Cancer Society, Judy Center at Hilltop Elementary, Glen Burnie Improvement Association, Severna Park Community Center, Arundel Mills Mall, several local businesses and Chambers of Commerce and numerous churches.

Community Benefit Operations & Oversight

UM BWMC Board of Directors

The UM BWMC Board of Directors formally adopts the CHNA, the Community Benefit Implementation Plan and annual reports. This committee also ensures that population health improvement and community benefit initiatives are included in the medical center's strategic and annual operating plans.

UM BWMC Board Community Benefit Committee

The UM BWMC Community Benefit Board of Directors provides oversight and guidance to UM BWMC's Community Benefit programming. This Committee is comprised of members of the UM BWMC Board of Directors (including UM BWMC's President and Chief Executive Officer), members of the UM BWMC Foundation Board of Directors and a member of University of Maryland Medical System (UMMS) Executive Leadership. The Committee is staffed by UM BWMC Executive Team members including the Senior Vice President and Chief Operating Officer and Senior Vice President and Chief Financial Officer. This Committee recommends the adoption of the CHNA, the Community Benefit Implementation Plan and annual reports to the UM BWMC Board of Directors. This committee also provides feedback related to community benefit strategies and monitors the implementation of community benefit activities.

UM BWMC Community Benefit Planning Committee

UM BWMC convened a Community Benefit Planning Committee consisting of clinical and administrative leadership to develop this plan. This committee was charged with reviewing needs assessment data, assessing existing organizational resources and capacities, prioritizing community needs, and developing the Community Benefit Implementation Plan for review by the UM BWMC Community Benefit Board and the UM BWMC Board of Directors. Committee members included the Chairman of Medicine/Medical Director for Population Health, Manager of Strategic Planning and Service Line Development, Manager of Community Outreach, Executive Director of the Tate Cancer Center, Director of Care Management, Director of Psychiatric Services, Director of Emergency Nursing, Manager of Women's Health, Operations Manager of the University of Maryland Center for Diabetes and Endocrinology, and Clinical Director of Addiction Medicine. This committee will continue to provide their guidance throughout the plan's implementation. Other administrators and clinicians will also provide guidance and support to community benefit as needed.

UM BWMC Community Benefit Staffing

UM BWMC's Community Benefit primary staffing consists of representatives from the Departments of Community Outreach and Strategic Planning. The Departments collaborate on conducting the CHNA, developing and refining the community benefit implementation strategies, and completing community benefit reports to meet state and federal requirements. These staff members are also involved in the planning, development, implementation and evaluation of broader population health initiatives. The Community Benefit program also receives initiative-specific assistance from various hospital departments and staff members depending on the purpose and scope of the initiative or activity.

The Community Outreach Department plans and executes community benefit programs, activities and events in partnership with UM BWMC staff and community partners. The Community Outreach Department builds relationships with community-based partners to extend the reach of community benefit programs and solicits community input into community benefit activities.

The Strategic Planning Department provides support to the needs assessment process, ongoing data analysis, and the development, implementation, evaluation and reporting of community benefit. This Department helps to assure alignment between community benefit, the annual operating plan, and population health initiatives throughout UM BWMC and UMMS.

University of Maryland Medical System Community Health Improvement Committee



The University of Maryland Medical System convenes a System

Community Health Improvement Committee that includes leaders for community benefit and community health improvement from across the medical system. This committee identifies community health needs that impact all system hospitals and develops system-driven initiatives to address those needs. A current focus of the SCHIC is increasing health literacy. Additionally, this committee discusses any questions or concerns related to conducting CHNAs and community benefit reporting. The committee's monthly meetings also provide an opportunity to shares best practices and lessons learned for community benefit and related population health improvement activities.

Community Benefit Policy

UM BWMC maintains a Community Benefit Policy that describes important definitions and processes related to community benefit. It defines community benefit per state and federal regulations and what is permissible as a community benefit activity. The policy describes the strategic approach of the Community Benefit Implementation Plan and its relationship to the CHNA. The policy identifies the need to meet all federal and state regulations and outlines the structure for the oversight of community benefit.

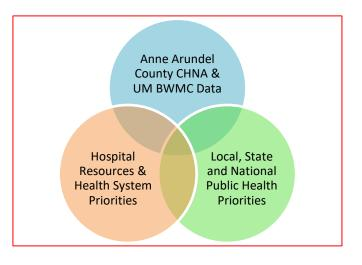
Financial Assistance Policy

UM BWMC's Financial Assistance Policy (FAP) was established to assist patients in obtaining financial aid when the services rendered are beyond a patient's ability to pay. UM BWMC provides emergency, inpatient, and other care regardless of ability to pay. UM BWMC's FAP complies with Maryland regulations and provides assistance ranging up to 100% of the total cost of hospital services. A patient who qualifies for financial assistance at any UMMS affiliated hospital will be offered the same terms at all UMMS facilities.

UM BWMC assists patients with applying for its financial assistance program and other financial assistance programs for health care services. UM BWMC discusses with patients or their families the availability of various government benefits, such as Medicaid and other federal, state and local programs.

Section 2: Prioritization of Community Health Needs

UM BWMC took a multi-pronged approach to prioritizing our local community health needs. This approach helped to assure that our community benefit implementation plan addresses the most significant needs identified in the CHNA while also being aligned with UMMS community health improvement initiatives and national, state and local public health priorities. The plan was also developed to be responsive to Maryland's health system transformation, including the increased focus on population health and community partnerships. This approach also helped to assure that we had the necessary infrastructure and resources to successfully implement our Community Benefit Implementation Plan.



Process

Our process included:

- Convening a Community Benefit Planning Committee to develop the Community Benefit Implementation Plan. This committee included UM BWMC clinical and administrative leadership.
- Reviewing CHNA data and UM BWMC Emergency Department, inpatient and ambulatory utilization data to inform the plan development.
- Reviewing community health improvement priorities identified during UMMS Community Health Improvement Retreats.
- Reviewing the Maryland State Health Improvement Process (SHIP) priorities established as being important to improving the health status of all Marylanders (these are aligned with Healthy People 2020 national goals) and considering additional public health priorities identified by county, state and national governments and health organizations.
- Identifying the infrastructure, staffing, clinical expertise and other resources at UM BWMC and in the community to support the successful implementation of community benefit strategies.
- Refining the plan with input from executive UM BWMC and UMMS leadership.
- Formally adopting the CHNA and Community Benefit Implementation Plan for FY19-21 by both the UM BWMC Community Benefit Board and the UM BWMC Board of Directors.

UM BWMC's Selected Community Benefit Priorities

This process resulted in the following community benefit strategic priorities being identified for UM BWMC's Community Benefit Implementation Plan.

- Chronic Health Conditions (Cancer, Cardiovascular Disease, Diabetes, Obesity/Overweight, Chronic Lower Respiratory Diseasesⁱⁱ)
- Behavioral Health
- Maternal and Child Health
- Health Care Access and Utilization
- Healthy and Safe Social Environments

An overarching theme is the reduction of health disparities among vulnerable populations.

The table below illustrates the synergies between UM BWMC, local, state and national priorities:

UM BWMC Community Benefit	Healthy Anne Arundel Priority	Maryland SHIP Priority
Priority	(Local Health Improvement	(aligned with Healthy People
	Coalition priority)	2020 National Goals)
Chronic Health Conditions	Obesity Prevention – selected	Healthy Living
(Cancer, Cardiovascular	because it a major contributing	(healthy weight, physical
Disease, Diabetes,	factor to several chronic health	activity, tobacco cessation, life
Obesity/Overweight, Chronic	conditions (diabetes, heart	expectancy)
Lower Respiratory Diseases)	disease, cancer)	Quality Preventive Care
		(mortality rates for cancer and
		heart disease)
Behavioral Health	Prevention and Management of	Healthy Communities
	Behavioral Health Conditions	(child maltreatment, domestic
		violence, suicide)
Maternal and Child Health	This is not an identified HAAC	Healthy Beginnings
	priority since it is being	(early prenatal care, low birth
	addressed by the county's Fetal	weight, sudden unexpected
	and Infant Mortality Review	infant death rate, infant death
	Community Action Team.	rate)
Health Care Access and	Access to Care	Access to Health Care
Utilization		(persons with a primary care
		provider, uninsured ED visits)
		Quality Preventive Care
		(ED visit rates for ambulatory
		sensitive conditions, annual
		seasonal influenza vaccinations)
		Quality Preventive Care
		(cancer mortality rate drug-
		induced death rate, mortality
		rates for cancer and heart
		disease)
Healthy and Safe Social	Vision of "Healthy County,	Vision of "Healthier Maryland"
Environments	Healthy People"	

Alignment of UM BWMC Community Benefit Priorities with Public Health Priorities

Within these priority areas, a number of potential health improvement strategies have been identified (as described in Section 4) to address community needs. Some of the strategies are the continuation or expansion of existing community benefit activities. Existing programs will be enhanced and expanded through new partnerships to expand their reach in the community, with an emphasis on reaching vulnerable populations. Other strategies are new initiatives that will be planned and implemented to address community needs.

The role UM BWMC will take in each implementation strategy will depend on a number of factors. Depending on the specific activity, UM BWMC will either take a leadership role, collaborating role or supportive role. When taking on a leadership role, UM BWMC will provide the leadership and devote the necessary resources to assure the success of the activity or initiative. Resources can include staff time and expertise, financial allocations, in-kind contributions. When serving in a partner role, UM BWMC will collaborate with other organizations to provide the leadership and/or resources for the activity or initiative. In a supportive role, UM BWMC recognizes the contribution to health and importance to the community, but does not have the organizational strengths or available resources to take on a key leadership or partnership role. In these instances, UM BWMC will provide assistance as resources are available.

Community Health Needs Not Selected as Community Benefit Priorities

Lack of affordable dental services, environmental health concerns, transportation barriers are community health needs identified through the CHNA not directly being addressed by UM BWMC. UM BWMC will support the advancement of community health improvement initiatives in these areas as feasible.

UM BWMC does not provide routine dental care at this time, but we do refer patients to low-cost dental clinics for care. We subsidize oral surgery on-call services and have oral surgeons on our medical staff. UM BWMC partners with the Anne Arundel County Department of Health to divert dental patients presenting to the ED to providers in the community. Patients will be treated within 24-48 hours of their ED visit. Care coordination will be provided to prevent repeat ED visits. UM BWMC is supportive of this grant application and will assist with grant implementation, if awarded.

Environmental health concerns are being addressed by the Anne Arundel County Department of Health's Bureau of Environmental Health Services and other local environmental advocacy organizations.

Public transportation is not in the scope of services that UM BWMC can provide as a hospital; however, we do provide some transportation assistance through our care management program and our Transitional Care Center. We also provide transportation assistance for participants in our Stork's Nest prenatal education program. Anne Arundel and surrounding county governments are collaborating to expand access to public transportation in the Central Maryland region.

Other needs identified in the CHNA included affordable housing and affordable, quality child care. UM BWMC will support these priorities through participation in economic development initiatives and health professions training designed to help improve socioeconomic wellbeing of individuals and the local community.

Section 3: Community Benefit Implementation Plan

UM BWMC's Community Benefit Implementation Plan is designed to be responsive to identified community health needs and be informed by evidence-based and promising practices for community health improvement. Our plan includes sustaining and expanding existing initiatives, as well as the development and implementation of new initiatives. We will build new relationships and strengthen existing partnerships to provide increased outreach to higher-risk individuals and communities.

Over the next three years, UM BWMC is planning to collaborate with community organizations to expand our reach to minority communities that are often impacted by health disparities. We will work with the United Black Clergy and other community partners to provide additional health education, health fairs, screenings and other activities at local churches and community centers. A sample listing of our community benefit partners is included as Appendix B.

UM BWMC staff consulted the following resources to ensure that our community benefit implementation strategies are consistent with best practices:

- Maryland Department of Health and Mental Hygiene's Model Practices Database: http://dhmh.maryland.gov/ship/Pages/home.aspx
- CDC Community Health Improvement Navigator: http://www.cdc.gov/chinav/index.html
- Healthy People 2020 Evidence-Based Resource Tool: http://healthypeople.gov/2020/implement/EBR.aspx
- Community Preventive Services Task Force's Guide to Community Preventive Services: http://www.thecommunityguide.org
- Strategies to Prevent Obesity and Other Chronic Diseases: The CDC Guide to Strategies to Increase Physical Activity in the Community: http://www.cdc.gov/obesity/downloads/PA_2011_WEB.pdf
- Strategies to Prevent Obesity and Other Chronic Diseases: The CDC Guide to Strategies to Increase the Consumption of Fruits and Vegetables: http://www.cdc.gov/obesity/downloads/fandv_2011_web_tag508.pdf
- Association for Community Health Improvement: http://www.healthycommunities.org
- The CDC Guide to Breastfeeding Interventions: http://www.cdc.gov/breastfeeding/pdf/breastfeeding_interventions.pdf
- Cancer Control PLANET: http://cancercontrolplanet.cancer.gov
- Substance Abuse and Mental Health Services Administration National Registry of *Evidence-based* Programs and Practices: http://www.samhsa.gov/nrepp

UM BWMC's Community Benefit Implementation Plan is a strategic framework that will be reviewed each year and adjustments will be made to the implementation strategies as appropriate based on community needs, available resources, best practices and lessons learned. Each year, state and federal regulations will be used to determine "what counts" as community benefit. Activities included in this plan will be included in community benefit reports based upon the applicable guidelines for the given reporting period. Activities that do not fall within the definition of community benefit may still be undertaken as part of UM BWMC's broader population and community health initiatives. This plan is not intended to be exhaustive description of UM BWMC's community health improvement initiatives.

Priority Area: Chronic Health Conditions

(Cancer, Cardiovascular Disease, Diabetes, Obesity/Overweight, Chronic Lower Respiratory Diseases)

Strategy	Target Population	Tactics	Outcome Measures	Resources/Partners
Provide education to	Anne Arundel County	 Community events/health 	Number of persons	 American Cancer Society
community members on		fair outreach	screened and results	 American Diabetes
updated/current screening		Lectures	 Number of attendees at 	Association
guidelines.		 Newspaper articles 	events	 American Heart Association
		 Provide information on UM 	 Number of education 	 American Lung Association
Provide information on Anne		BWMC resources	resources provided	Anne Arundel County
Arundel County Cancer		 Provide information on the 	 Number of referrals 	Conquer Cancer Coalition
Screening Programs.		Anne Arundel County	provided	Anne Arundel County Public
		free/reduced fee Dental,	 Decrease in cancer 	Library, Public Schools, and
Provide smoking cessation		Cervical and Breast Cancer	mortality rates (AACO	Government Agencies
classes and related medical		Screening Program	measures)	 Arundel Mills Mall
support.			 Decrease in percentage of 	Businesses and Chambers
			adults who smoke (AACO	of Commerce
			measures)	 Health Care, Behavioral
			 Number enrolled in smoking 	Health and Social Services
			cessation classes	Providers
Provide education,	Anne Arundel County	 Community events/health 	 Number of persons 	Healthy Anne Arundel
information and screenings to		fair outreach	screened and results	Coalition (HAAC)
community members to		Lectures	 Number of attendees at 	 Maryland University of
become and remain heart		 Newspaper articles 	events	Integrative Health
healthy		 Provide free blood pressure 	 Number of education 	 Non-profit, Community and
		screenings	resources provided	Faith-based Organizations
Provide education and		 Provide free community 	 Decline in number of 	Y of Central Maryland
information on managing		vascular screenings	hypertension related ED	
blood pressure and		 Offer Heartbeat for Health 	visits	
medications		event	 Decrease in heart disease 	
			mortality rates (AACO	
			measures)	

Provide physical activity	Primary: Anne Arundel County,	 Provide Mills Milers walking 	 Number of participants in
programs.	emphasis on those categorized	program at Arundel Mills	Mills Milers walking program
	as obese with a BMI over 30.	Mall	 Number of participants in
Provide education on current		 Provide therapeutic yoga 	therapeutic yoga classes
physical activity guidelines for	Secondary: Anne Arundel	classes	 Number of attendees at
youth and adults.	County youth, emphasis on	 Increase relationship with 	events
	youth in North and West	local YMCA's for physical	 Number of education
Engage and educate	County.	activity resources	resources provided
community on the importance		 Community events/health 	 Number self-reporting an
of healthy weight goals using		fair outreach	Increase in physical activity
evidenced-based health		 Lectures 	 Decrease in BMI
programs.		 Provide elementary schools 	Parameters (AACO
		in North and West County	measures)
		with nutrition and physical	
		activity resources for	
		students	
Provide education,	Anne Arundel County residents	 Provide stroke, diabetes 	 Number of attendees at
information and resources to	who currently have one or	and cancer support groups	events
help community members to	more chronic health condition,	Provide Preventing Diabetes	 Number of attendees at
better manage their health	or at risk for developing a	classes	support groups
conditions.	chronic health condition	 Provide education on the 	 Number of education
		importance of having a	resources provided
		regular primary care provider	 Decrease in ED visits related
		 Community events/health 	to chronic health conditions,
		fair outreach	(e.g. hypertension
		 Lectures 	and diabetes)
		 Refer current cancer 	 Number of referrals into the
		Patients into the Live Strong	Live Strong program
		wellness program	
		 Social media postings 	

Priority: Behavioral Health

Priority Area: Behavioral Health

Goal: Help community members prevent and manage behavioral health conditions.

Strategy	Target Population	Tactics	Outcome Measures	Resources/Partners
Provide education and	Anne Arundel County	 Community events/health 	 Number of attendees at 	 Anne Arundel County Drug and
information to community		fair outreach	events	Alcohol Council Workgroup
members on identifying signs,		 Lectures 	 Number of education 	Anne Arundel County Fatal
symptoms and resources in		Provide UM BWMC mental	resources provided	Overdose Review Team
the community for mental and		health resources to	 Number of attendees at 	 Anne Arundel County Public
behavioral health conditions.		community agencies who	support group	Library, Public Schools, and
		service communities in need	 Decrease in number of ED 	Government Agencies
		 Provide mental health 	visits related to mental and	 Businesses and Chambers of
		support group	behavioral health conditions	Commerce
		Provide leadership and		 Healthy Anne Arundel
		Resources to Anne Arundel		Coalition (HAAC)
		County behavioral health		 Health Care, Behavioral Health
		initiatives		and Social Service Providers
Provide education and	Anne Arundel County	 Community events/health 	 Number of attendees at 	 Local Development Council
information to community		fair outreach	events	(LDC) Anne Arundel County
members on pain		 Lectures 	 Number of attendees at 	 National Alliance for the
management alternatives.		 Provide Therapeutic Yoga for 	Overdose Response Trainings	Mentally III – Anne Arundel
		Pain Relief classes	 Number of education 	County Chapter
Expand outreach and		 Provide a resource list on 	resources provided	 Non-profit, Community and
educational services for the		local locations where unused	 Decrease in number of 	Faith-based Organizations
prevention and management		medications can be discarded	overdoses presenting to the	
of opioid misuse.		 Provide Overdose Response 	ED	
		Trainings to include	 Decrease in drug deaths 	
Train community members on		education on administering	(AACO measure)	
signs and symptoms of an		naloxone and CPR		
overdose through the		 Provide overdose resource 		
Overdose Response Program.		materials to first responders		
		throughout AACO (e.g. fire		
		departments, police		
l		stations)		

Priority: Maternal and Child Health

Priority Area: Maternal and Child Health

Goal: Improve pregnancy, birth and early childhood outcomes.

Strategy	Target Population	Tactics	Outcome Measures	Resources/Partners
Provide education and information on the importance of early prenatal care to women of childbearing age.	Women in Anne Arundel County, emphasis on women in North and West County, and individuals of health disparities.	 Provide childbirth education classes Incentivize women who attend the Stork's Nest education program Provide community agencies (e.g. Healthy Start, Health Department, Public Schools) with women's health and Stork's Nest resources Provide OB/GYN practices with Stork's Nest resources Community events/health fair outreach Social media postings 	 Number of women enrolled in Stork's Nest who have a prenatal care provider Number of OB patients within UM BWMC OB/GYN practices Number of attendees at events Number of referrals to/from community agencies Decrease in number of low birth weight births (Stork's Nest data and AACO measures) Decrease in number of pre- term births (Stork's Nest data AACO measures) Number of social media postings made and engagement recorded 	 Anne Arundel County Fetal and Infant Mortality Review Team and Community Action Team Anne Arundel County Public Library, Government Agencies, and Public Schools Assistance League of the Chesapeake Businesses and Chambers of Commerce Health Care, Behavioral Health and Social Services Providers Judy Center at Hilltop Elementary March of Dimes, Maryland Chapter Non-profit, Community and Faith based Organizations Anne Arundel County
Provide education and information on breastfeeding to pregnant women.	Women in Anne Arundel County.	 Offer breastfeeding support group Education by lactation consultant during hospital stay Provide Stork's Nest program Community events /health fair outreach 	 Number of women educated Number of women who attend support group Number of women who are breastfeeding at discharge 	Partnership for Children, Youth and Families Anne Arundel County • Zeta Phi Beta Sorority

Provide education and	Anne Arundel County families	 Stork's Nest program – 	 Decrease in infant mortality
information on the importance	on on the importance who have children under the		(AACO measures)
of infant safe sleep to families.	age of two years.	education and portable crib	 Increase in number of Stork's
		 to women enrolled in program Mother-Baby, Pediatrics, and ED Units of UM BWMC to supply sleep sacks to target population Supply OB/GYN practices with education materials Community events/health 	 Nest participants reporting safe sleep practices at 3 months (Stork's Nest data) Number of women enrolled in Stork's Nest who received Safe Sleep education Number of portable cribs distributed Number of attendees at
		fair outreach • Social media postings	events • Number of referrals to community agencies • Number of sleep sacks distributed to at risk families • Number of social media postings made and engagement recorded

Priority Area: Health Care Access and Utilization

Goal: Help patients obtain	"The Right Care, at the Right Place,	. at the Riaht Time"	' and help eliaible patients ob	btain financial assistance for health care services.	
				··· , · · · · · · · , · · · · · · · · · · · · · · · · · · ·	

Strategy	Target Population	Tactics	Outcome Measures	Resources/Partners
Provide education and	Anne Arundel County	 Community events/health 	 Number of participants at 	Anne Arundel County Public
information to increase		fair outreach	events	Library and Government
community knowledge on		Lectures	 Number of education 	Agencies
where to access the		 Provide educational 	resources provided	 Businesses and Chambers of
appropriate level of care –		materials to Emergency	 Increase in number of new 	Commerce
Emergency Department,		Department, in-patient	primary care appointments	 Chase Brexton Health Care
Primary Care, Urgent Care.		units, Transitional Care	 Number of referrals 	 Choice One Urgent Care
		Center, and primary care	provided	 Health Care and Social Services
Remain a resource for patients		offices		Providers
who do not have a usual		 Maintain resource lists of 		 Healthy Anne Arundel
primary care provider.		local providers and agencies		Coalition
		and refer as necessary		(HAAC)
		 Expand on the relationship 		 Maryland Health Care
		between Transitional Care		Connection
		Center, Emergency		 Maryland Health for All
		Department, and Primary		 Non-profit, Community and
		Care services		Faith-based Organizations
Provide education to	Anne Arundel County	 Maintain and provide 	 Number of patients assisted 	 University of Maryland Health
community on how to access		resources for information	with UM BWMC FAP	Advantage
and understand health care		on Medicaid, Medicare and	 Number of education 	
benefits, and provide		commercial health	resources provided	
resources as needed.		insurance – refer to	 Number of community 	
		community organizations as	resource referrals	
Inform patients and family		necessary (e.g. FQHC,	 Participant feedback 	
members of UM BWMC's		Maryland Health Connection)	 Decrease in uninsured 	
Financial Assistance Policy		 Make the UM BWMC 	Emergency Department	
(FAP).		Financial Assistance Policy	visits	
		available to all patients		
Develop community	Anne Arundel County	 Provide free annual 		
partnerships to increase		Influenza vaccines		

access to free/low cost health	 Provide community 	
screenings (e.g. blood	And referrals for follow up	
pressure, vascular, cancer)	care, as needed	
and other health care services.	Provide information on the	
	Anne Arundel County	
	free/reduced fee Dental,	
	Cervical and Breast Cancer	
	Screening Program	

Priority: Healthy and Safe Social Environments

Priority Area: Healthy and Safe Social Environments

Goal: Increase social support to youth and young adults.

Strategy	Target Population	Tactics	Outcome Measures	Resources/Partners
Provide education and	Anne Arundel County,	 Community events/health 	 Number of attendees at 	 Anne Arundel County Public
information on the	emphasis on youth and young	fair outreach	events	Library, Public Schools, and
importance of healthy social	adults under the age of 25	 Participation on community 	 Number of education 	Government Agencies
and physical relationships.	years and those who work with	boards (e.g. YWCA)	resources provided	 Anne Arundel County Head
	this population. Emphasis on	 Continued expansion of the 	 Increase in number of ED 	Start
Explore opportunities to	North and West County, and	S.A.F.E. program	visits requiring S.A.F.E.	 Anne Arundel County
partner with community	individuals of health disparities.	 Lectures 	Program	Partnership for Children, Youth
organizations to educate		 Provide resources on ACEs 	 Decrease in suicide related 	and Families
youth on life skills topics (e.g.		trainings held locally	ED visits (AACO DOH	 Community of Hope, Brooklyn
social media and its influence			measures)	Park
on social skills, body image,			 Decrease in suicide related 	 Health Care, Behavioral Health
bullying, gang violence, and			Deaths among youth (AACO	and Social Services
suicide).			measures)	 Healthy Anne Arundel
			 Decrease in domestic 	Coalition
Promote education,			violence (AACO	(HAAC)
information, and resources on			measures)	 Judy Center at Hilltop
adverse childhood			 Participant feedback 	Elementary
experiences (ACEs).				 Non-profit, Community, and
Provide support to parents	Anne Arundel County,	 Expand on partnership 	 Number of attendees at 	Faith-based Organizations
and/or guardians of young	emphasis on those caring for	opportunities with the Judy	events	 Safe Sitter, Inc.
children.	young children age zero to five.	Center at Hilltop Elementary	 Number of education 	 The Family Tree
		 Provide educational classes 	resources provided	 The Parenting Center at Anne
		(e.g. Mom's Morning Out) to	 Participant feedback 	Arundel Community College
		help guardians positively		 Y of Central Maryland
		manage stress and discipline		 YWCA of Annapolis and Anne
		children, limiting screen time		Arundel County
		and learn basic health care		
		information for themselves		
		and their child(ren)		

Provide support to community organizations and school youth programs.	Anne Arundel County	 Provide support for school STEM programs Participation in homeless youth programs Participation in youth development programs Continued support of advocacy efforts and other initiatives related to social determinants of health Provide Safe Sitter and Safe@Home classes 	 Number of attendees at events Number of youth enrolled in classes Number of youth mentored
Provide support to reduce gun violence in the local community.	Anne Arundel County	 Participate in the County's Gun Violence Prevention Task Force Participation in preparedness drills and training activities 	 Leadership participation in the task force Number of drills/training activities

Section 4: Community Benefit Annual Reporting

UM BWMC and UMMS also produce an annual report to the community on our community health improvement activities. This report is available on UM BWMC's web site at: https://www.umbwmc.org/community-benefit. Paper copies of this report are also distributed throughout the community. Are we still doing the community health improvement report?

Each December, UM BWMC submits an annual report on our community benefit activities and financial investments to the Maryland Health Services Cost Review Commission, a state regulatory agency. This report includes an accounting of community benefit activities conducted by the hospital and a narrative which supplements the financial report. The major community benefit categories covered in the report include: community health services, health professions education, mission-driven health services, research, cash and in-kind contributions, community building activities, community benefit operations and charity care/patient financial assistance. This agency also provides feedback to each hospital on how they can enhance their community benefit activities and reporting. The community benefit reports from each Maryland hospital are posted online by Maryland Health Services Cost Review Commission at http://www.hscrc.state.md.us. We also report our community benefit activities to the federal Internal Revenue Service on the IRS Form 990, Schedule H.

UM BWMC staff regularly report on the status of community benefit activities to the medical center's Community Benefit Board and the Board of Directors, as detailed in the Community Benefit Operations and Oversight portion of this document.





Section 5: Conclusion

UM BWMC's mission is to provide the highest quality health care services to the communities we serve. The keyword for our community benefit work is communities. We extend our services beyond the hospital walls and outside of our campus through partnerships with organizations throughout our community. UM BWMC is proud to be a leader in helping to connect community members with the medical, behavioral and social resources necessary to help them lead healthier lives.



UM BWMC, true to our mission, will always provide high-quality and compassionate health care services. However, it is our hope that our community benefit programs will help people lead healthier lives so that they can avoid repeat visits to the Emergency Department and prevent admissions to the hospital. As part of our commitment to provide the highest quality of health care services to the communities we serve, UM BWMC is working to ensure patients can receive the right care, at the right place and at the right time. As such, our programs strive to provide information and resources in both hospital and community settings.

As the health care landscape in Maryland and the United States places an increased emphasis on keeping people healthier and out of the hospital, UM BWMC is poised to be a leader in promoting population health through our community benefit activities. We are able to successfully address that challenge due to our strong relationships within the health care system and throughout our community. UM BWMC collaborates with patients, families, community and faith-based organizations, government agencies, health care and social service providers, businesses and others to respond to the needs of our community. We look forward to the continued engagement of our community and the development of new relationships in the successful implementation of this plan.

For more information about our community benefit activities, please visit https://www.umbwmc.org/community-benefit, send an email to bwmcpr@umm.edu or call 410-553-8103. Should we keep this contact information or switch to your contact information?



Appendix A: Financial Assistance Policy Summary

University of Maryland Baltimore Washington Medical Center (UM BWMC) is committed to providing financial assistance to patients who have health care needs and are uninsured, underinsured, ineligible for a government program, or otherwise unable to pay for emergent and medically necessary care based on their individual financial situation.

It is the policy of UM BWMC to provide Financial Assistance based on indigence or high medical expenses for patients who meet specified financial criteria and request such assistance.

UM BWMC publishes the availability of Financial Assistance on a yearly basis in local newspapers and posts notices of availability at appropriate intake locations as well as the Billing Office. Notice of availability is also sent to patients with patient bills. Signage in key patient access areas is available. A Patient Billing and Financial Assistance Information Sheet is provided before discharge and is available to all patients upon request.

Financial Assistance may be extended when a review of a patient's individual financial circumstances has been conducted and documented. This should include a review of the patient's existing medical expenses and obligations (including any accounts having gone to bad debt, except those accounts that have gone to lawsuit and a judgment has been obtained) and any projected medical expenses. Financial Assistance Applications may be offered to patients whose accounts are with a collection agency and may apply only to those accounts on which a judgment has not been granted.

UM BWMC retains the right in its sole discretion to determine a patient's ability to pay. All patients presenting for emergency services will be treated regardless of their ability to pay. For emergent/urgent services, applications to the Financial Clearance Program will be completed, received and evaluated retrospectively and will not delay patients from receiving care.

For more information about UM BWMC's Financial Assistance Policy, visit umbwmc.org/financial-assistance or call: 410-821-4140.

If you cannot pay for all or part of your care from our hospital, you may be able to get free or lower cost services.

PLEASE NOTE:

1. We treat all patients needing emergency care, no matter what they are able to pay.

2. Services provided by physicians or other providers may not be covered by the hospital Financial Assistance Policy. You can call 410-821-4140 if you have questions.

How We Review Your Application

The hospital will look at your ability to pay for care. We look at your income and family size. You may receive free or lower costs of care if:

1. Your income or your family's total income is low for the area where you live, or

2. Your income falls below the federal poverty level if you had to pay for the full cost of your hospital care, minus any health insurance payments.

PLEASE NOTE:

If you are able to get financial help, we will tell you how much you can get. If you are not able to get financial help, we will tell you why not.

How To Apply For Financial Help

- 1. Fill out a Financial Assistance Application form.
- 2. Give us all of your information to help us understand your financial situation.
- 3. Turn the application form into us.

PLEASE NOTE:

The hospital must screen patients for Medicaid before giving financial help.

Other Helpful Information

- 1. You can get a free copy of our Financial Assistance Policy and Application form:
 - Online at www.umbwmc.org/financial-assistance
 - In person at the Patient Accounts Department UM Baltimore Washington Medical Center, 301 Hospital Drive, Glen Burnie, Maryland 21061
 - By mail: call 410-821-4140 to request a copy
- 2. You can call the Financial Assistance Department if you have questions or need help applying. You can also call if you need help in another language. Call: 410-821-4140.

Appendix B: Sample Community Benefit Partner List

Anne Arundel County Government Agencies, Schools and Coalitions

- Anne Arundel Community College
- Anne Arundel County Conquer Cancer Coalition
- Anne Arundel County Co-Occurring Disorders Steering Committee and Change Agent Committee
- Anne Arundel County Crisis Response
- Anne Arundel County Department of Aging and Disabilities
- Anne Arundel County Department of Health
- Anne Arundel County Department of Recreation and Parks
- Anne Arundel County Department of Social Services
- Anne Arundel County Drug and Alcohol Council Workgroup
- Anne Arundel County Executive's Office
- Anne Arundel County Fetal and Infant Mortality Review Team and Community Action Team
- Anne Arundel County Fire Department Emergency Medical Services Division
- Anne Arundel County Head Start
- Anne Arundel County Mental Health Agency, Inc.
- Anne Arundel County Overdose Review Team
- Anne Arundel County Partnership for Children, Youth and Families
- Anne Arundel County Police Department
- Anne Arundel County Public Libraries
- Anne Arundel County Public Schools
- Anne Arundel County State's Attorney's Office
- Community of Hope, Brooklyn Park
- Healthy Anne Arundel Coalition
- Maryland Division of Early Childhood
- Maryland University of Integrative Health

Non-profit, Community and Faith-based Organizations

- American Cancer Society
- American Diabetes Association
- American Heart Association
- American Lung Association
- American Red Cross
- Arundel Community Development Services, Inc.
- Assistance League of the Chesapeake
- Boys and Girls Clubs of Annapolis and Anne Arundel County
- Burgers and Bands for Suicide Prevention
- Catholic Charities of Anne Arundel County
- Chesapeake Arts Center
- Churches including Abundant Life Church, Asbury Methodist Church, Brooklyn Community Methodist Church, Harundale Presbyterian Church, Heritage Community Church, Fresh Start Church

(Freetown), Light of the World Family Ministries, St Bernadette Parish (Severn), St Paul Lutheran Church, The Church at Severn Run, and others

- Community Foundation of Anne Arundel County
- Cribs for Kids
- Fort Meade Alliance
- Glen Burnie Improvement Association and other local neighborhood groups
- Greater Baybrook Alliance
- Hands of Hope
- Leadership Anne Arundel
- March of Dimes, Maryland Chapter
- National Alliance for the Mentally III, Anne Arundel County Chapter
- Partners in Care
- Safe Sitter, Inc.
- Severna Park Community Center
- The Family Tree
- The Arc Central Chesapeake Region
- United Black Clergy
- United Way of Central Maryland
- Y of Central Maryland
- YWCA of Annapolis and Anne Arundel County
- Zeta Phi Beta Sorority, Inc.

Health Care, Behavioral Health and Social Service Providers

- Choice One Urgent Care
- Federally Qualified Health Centers
 - Chase Brexton Health Care
 - Total Health Care
- Hospice of the Chesapeake
- Hospitals
 - Anne Arundel Medical Center
 - MedStar Harbor Hospital
 - University of Maryland Medical System Hospitals
- Maryland Health Care Connection
- Primary Care, Behavioral Health and Specialist Providers
 - Advanced Radiology
 - CVS Minute Clinics
 - University of Maryland Medical Group
- The Coordinating Center
- University of Maryland Health Advantage

Businesses and Chambers of Commerce

- Annapolis and Anne Arundel County Chamber of Commerce
- Arnold and Severna Park Chamber of Commerce
- Arundel Mills Mall
- BWI Partnership
- NAACP Anne Arundel County
- Northern Anne Arundel County Chamber of Commerce
- Pasadena Business Association
- Uber Health
- West County Chamber of Commerce

*Note: This list includes existing and planned collaborations

ⁱ Maryland Health Services Costs Review Commission, FY18 Community Benefit Reporting Guidelines and Standard Definitions

ⁱⁱ Chronic lower respiratory diseases include chronic obstructive pulmonary disease and asthma.

UNIVERSITY of MARYLAND	PAGE: 1 OF 14	POLICY NO: CBO - 01
MEDICAL SYSTEM	EFFECTIVE DATE:	REVISION DATE(S):
Central Business Office	09/18/19	10/19/2020
SUBJECT: Financial Assistance		

KEY WORDS: Financial Assistance

OBJECTIVE/BACKGROUND:

The University of Maryland Medical System ("UMMS") is committed to providing financial assistance to persons who have health care needs and are uninsured, underinsured, ineligible for a government program, or otherwise unable to pay, for emergent and medically necessary care based on their individual financial situation.

APPLICABILITY:

PROGRAM ELIGIBILITY

Consistent with their mission to deliver compassionate and high quality healthcare services and to advocate for those who do not have the means to pay for medically necessary care, UMMC, MTC, UMROI, UMSJMC, UMBWMC, UMSMCC, UMSMCD, UMSMCE, UMCRMC, UCHS, and UM Capital hospitals strive to ensure that the financial capacity of people who need health care services does not prevent them from seeking or receiving care.

Specific exclusions to coverage under the Financial Assistance Program:

The Financial Assistance Program generally applies to all emergency and other medically necessary care provided by each UMMS hospital; however, the Financial Assistance Program does not apply to any of the following:

- 1. Services provided by healthcare providers not affiliated with UMMS hospitals (e.g., durable medical equipment, home health services).
- 2. Patients whose insurance program or policy denies coverage for services by their insurance company (e.g., HMO, PPO, or Workers Compensation), are not eligible for the Financial Assistance Program.
 - a. Generally, the Financial Assistance Program is not available to cover services that are denied by a patient's insurance company; however, exceptions may be made on a case by case basis considering medical and programmatic implications.

UNIVERSITY of MARYLAND	PAGE: 2 OF 14	POLICY NO: CBO - 01
UNIVERSITY of MARYLAND MEDICAL SYSTEM	EFFECTIVE DATE:	REVISION DATE(S):
Central Business Office	09/18/19	10/19/2020
SUBJECT: Financial Assistance		

- 3. Cosmetic or other non-medically necessary services.
- 4. Patient convenience items.
- 5. Patient meals and lodging.
- 6. Physician charges related to the date of service are excluded from this UMMS financial assistance policy. Patients who wish to pursue financial assistance for physician-related bills must contact the physician directly.
 - a. A list of providers, other than the UMMS hospital itself, delivering medically necessary care in each UMMS hospital that specifies which such as providers are not covered by this policy (as well as certain such providers that are covered) may be obtained on the website of each UMMS Entity.

Patients may be ineligible for Financial Assistance for the following reasons:

- 1. Have insurance coverage through an HMO, PPO, Workers Compensation, Medicaid, or other insurance programs that deny access to the Medical Center due to insurance plan restrictions/limits.
- 2. Refusal to be screened for other assistance programs prior to submitting an application to the Financial Clearance Program.
- 3. Refusal to divulge information pertaining to a pending legal liability claim.
- 4. Foreign-nationals traveling to the United States seeking elective, non-emergent medical care.

Patients who become ineligible for the program will be required to pay any open balances and may be submitted to a bad debt service if the balance remains unpaid in the agreed upon time periods.

Unless they meet Presumptive Financial Assistance Eligibility criteria, patients shall be required to submit a complete Financial Assistance Application (with all required information and documentation) and determined to be eligible for financial assistance in order to obtain financial assistance. Patients who indicate they are unemployed and have no insurance coverage shall be required to submit a Financial Assistance Application before receiving non-emergency medical care unless they meet Presumptive Financial Assistance Eligibility criteria. If the patient qualifies for COBRA coverage, patient's financial ability to pay COBRA insurance premiums shall be reviewed by the Financial Counselor/Coordinator and recommendations shall be made to Senior Leadership. Individuals with the financial capacity to purchase health insurance shall be encouraged to do so, as a means of assuring access to health care services and for their overall personal health.

UNIVERSITY of MARYLAND	PAGE: 3 OF 14	POLICY NO: CBO - 01
UNIVERSITY of MARYLAND MEDICAL SYSTEM	EFFECTIVE DATE:	REVISION DATE(S):
Central Business Office	09/18/19	10/19/2020
SUBJECT: Financial Assistance		

Those with income up to 200% of Maryland State Department of Health and Mental Hygiene Medical Assistance Planning Administration Income Eligibility Limits for a Reduced Cost of Care ("MD DHMH") are eligible for free care. Those between 200% to 300% of MD DHMH are eligible for discounts on a sliding scale, as set forth in Attachment A.

Presumptive Financial Assistance

Patients may also be considered for Presumptive Financial Assistance Eligibility. There are instances when a patient may appear eligible for financial assistance, but there is no financial assistance form on file. There is adequate information provided by the patient or through other sources, which provide sufficient evidence to provide the patient with financial assistance. In the event there is no evidence to support a patient's eligibility for financial assistance, UMMS reserves the right to use outside agencies or information in determining estimated income amounts for the basis of determining financial assistance eligibility and potential reduced care rates. Once determined, due to the inherent nature of presumptive circumstances, the only financial assistance that can be granted is a 100% write-off of the account balance. Presumptive Financial Assistance Eligibility shall only cover the patient's specific date of service. Presumptive eligibility may be determined on the basis of individual life circumstances that may include:

- a. Active Medical Assistance pharmacy coverage
- b. Specified Low Income Medicare (SLMB) coverage
- c. Primary Adult Care (PAC) coverage
- d. Homelessness
- e. Medical Assistance and Medicaid Managed Care patients for services provided in the ER beyond the coverage of these programs
- f. Medical Assistance spend down amounts
- g. Eligibility for other state or local assistance programs
- h. Patient is deceased with no known estate
- i. Patients that are determined to meet eligibility criteria established under former State Only Medical Assistance Program
- j. Non-US Citizens deemed non-compliant
- k. Non-Eligible Medical Assistance services for Medical Assistance eligible patients
- 1. Unidentified patients (Doe accounts that we have exhausted all efforts to locate and/or ID)

UNIVERSITY of MARYLAND	PAGE: 4 OF 14	POLICY NO: CBO - 01
UNIVERSITY of MARYLAND MEDICAL SYSTEM	EFFECTIVE DATE:	REVISION DATE(S):
Central Business Office	09/18/19	10/19/2020
SUBJECT: Financial Assistance		

- m. Bankruptcy, by law, as mandated by the federal courts
- n. St. Clare Outreach Program eligible patients
- o. UMSJMC Maternity Program eligible patients
- p. UMSJMC Hernia Program eligible patients

Specific services or criteria that are ineligible for Presumptive Financial Assistance include:

a. Uninsured patients seen in the Emergency Department under Emergency Petition will not be considered under the presumptive financial assistance program until the Maryland Medicaid Psych program has been billed.

POLICY:

This policy was approved by the UMMS Executive Compliance Committee (ECC) Board on October 19, 2020. This policy applies to the following hospital facilities of the University of Maryland Medical System ("UMMS hospitals"):

- University of Maryland Medical Center (UMMC)
- University of Maryland Medical Center Midtown Campus (MTC)
- University of Maryland Rehabilitation & Orthopaedic Institute (UMROI)
- University of Maryland St. Joseph Medical Center (UMSJMC)
- University of Maryland Baltimore Washington Medical Center (UMBWMC)
- University of Maryland Shore Medical Center at Chestertown (UMSMCC)
- University of Maryland Shore Medical Center at Dorchester (UMSMCD)
- University of Maryland Shore Medical Center at Easton (UMSME)
- University of Maryland Charles Regional Medical Center (UMCRMC)
- University of Maryland Upper Chesapeake Health (UCHS)
- University of Maryland Capital Region Health (UM Capital)

UNIVERSITY of MARYLAND	PAGE: 5 OF 14	POLICY NO: CBO - 01
MEDICAL SYSTEM	EFFECTIVE DATE:	REVISION DATE(S):
Central Business Office	09/18/19	10/19/2020
SUBJECT: Financial Assistance		

It is the policy of the UMMS hospitals to provide Financial Assistance based on indigence or high medical expenses for patients who meet specified financial criteria and request such assistance. The purpose of the following policy statement is to describe how applications for Financial Assistance should be made, the criteria for eligibility, and the steps for processing applications.

UMMS will post notices of financial assistance availability in each UMMS hospital's emergency room (if any) and admissions areas, as well as the Billing Office. Notice of availability will also be sent to the patient with patient bills. Signage in key patient access areas will be made available. A Patient Billing and Financial Assistance Information Sheet will be provided before discharge, and it (along with this policy and the Financial Assistance Application) will be available to all patients upon request and without charge, both by mail and in the emergency room (if any) and admissions areas. This policy, the Patient Billing and Financial Assistance Information Sheet, and the Financial Assistance Application will also be conspicuously posted on the UMMS website (www.umms.org).

Financial Assistance may be extended when a review of a patient's individual financial circumstances has been conducted and documented. This should include a review of the patient's existing medical expenses and obligations (including any accounts having gone to bad debt except those accounts that have gone to lawsuit and a judgment has been obtained) and any projected medical expenses. Financial Assistance Applications may be offered to patients whose accounts are with a collection agency.

UMMS retains the right in its sole discretion to determine a patient's ability to pay. All patients presenting for emergency services will be treated regardless of their ability to pay. For emergent/urgent services, applications to the Financial Clearance Program will be completed, received, and evaluated retrospectively and will not delay patients from receiving care.

This policy was adopted for University of Maryland St. Joseph Medical Center (UMSJMC) effective June 1, 2013.

This policy was adopted for University of Maryland Medical Center Midtown Campus (MTC) effective September 22, 2014.

This policy was adopted for University of Maryland Baltimore Washington Medical Center (UMBWMC) effective July 1, 2016.

This policy was adopted for University of Maryland Shore Medical Center at Chestertown (UMSMCC) effective September 1, 2017.

UNIVERSITY of MARYLAND	PAGE: 6 OF 14	POLICY NO: CBO - 01
UNIVERSITY of MARYLAND MEDICAL SYSTEM	EFFECTIVE DATE:	REVISION DATE(S):
Central Business Office	09/18/19	10/19/2020
SUBJECT: Financial Assistance		

This policy was adopted for University of Maryland Shore Medical Center at Dorchester (UMSMCD) effective September 1, 2017.

This policy was adopted for University of Maryland Shore Medical Center at Easton (UMSMCE) effective September 1, 2017.

This policy was adopted for University of Maryland Charles Regional Medical Center (UMCRMC) effective December 2, 2018.

This policy was adopted for University of Maryland Upper Chesapeake Health (UCHS) effective July 1, 2019

This policy was adopted for University of Maryland Capital Region Health (UM Capital) effective September 18, 2019

PROCEDURE:

- 1. There are designated persons who will be responsible for taking Financial Assistance applications. These staff can be Financial Counselors, Patient Financial Receivable Coordinators, Customer Service Representatives, etc.
- 2. When possible effort will be made to provide financial clearance prior to date of service. Where possible, designated staff will consult via phone or meet with patients who request Financial Assistance to determine if they meet preliminary criteria for assistance.
 - a. Staff will complete an eligibility check with the Medicaid program for Self Pay patients to verify whether the patient has current coverage.
 - b. Preliminary data will be entered into a third party data exchange system to determine probably eligibility. To facilitate this process each applicant must provide information about family size and income. To help applicants complete the process, we will provide an application that will let them know what paperwork is required for a final determination of eligibility.
 - c. Applications initiated by the patient will be tracked, worked and eligibility determined within the third party data and workflow tool. A letter of final determination will be submitted to each patient that has formally requested financial

UNIVERSITY of MARYLAND	PAGE: 7 OF 14	POLICY NO: CBO - 01
MEDICAL SYSTEM	EFFECTIVE DATE:	REVISION DATE(S):
Central Business Office	09/18/19	10/19/2020
SUBJECT: Financial Assistance		

assistance. Determination of Probable Eligibility will be provided within two business days following a patient's request for charity care services, application for medical assistance, or both.

- d. If a patient submits a Financial Assistance Application without the information or documentation required for a final determination of eligibility, a written request for the missing information or documentation will be sent to the patient. This written request will also contain the contact information (including telephone number and physical location) of the office or department that can provide information about the Financial Assistance Program and assistance with the application process.
- e. The patient will have thirty (30) days from the date this written request is provided to submit the required information or documentation to be considered for eligibility. If no data is received within the 30 days, a letter will be sent notifying the patient that the case is now closed for lack of the required documentation. The patient may re-apply to the program and initiate a new case by submitting the missing information or documentation 30 days after the date of the written request for missing information.
- f. For any episode of care, the Financial Assistance Application process will be open up to at least 240 days after the first postdischarge patient bill for the care is sent.
- g. Individual notice regarding the hospital's Financial Assistance Policy shall be provided at the time of preadmission or admission to each person who seeks services in the hospital.
- 3. There will be one application process for UMMC, MTC, UMROI, UMSJMC, UMBWMC, UMSMCC, UMSMCD, UMSMCE, UMCRMC, UCHS, and UM Capital. The patient is required to provide a completed Financial Assistance Application orally or in writing. In addition, the following may be required:
 - a. A copy of their most recent Federal Income Tax Return (if married and filing separately, then also a copy spouse's tax return); proof of disability income (if applicable), proof of social security income (if applicable). If unemployed, reasonable proof of unemployment such as statement from the Office of Unemployment Insurance, a statement from current source of financial support, etc ...
 - b. A copy of their most recent pay stubs (if employed) or other evidence of income.
 - c. A Medical Assistance Notice of Determination (if applicable).

d. Copy of their Mortgage or Rent bill (if applicable), or written documentation of their current living/housing situation. If a patient submits both a copy of their most recent Federal Income Tax Return and a copy of their most recent pay stubs (or other evidence of income), and only one of the two documents indicates eligibility for financial assistance, the most recent document will dictate eligibility. Oral submission of needed information will be accepted, where appropriate.

UNIVERSITY of MARYLAND	PAGE: 8 OF 14	POLICY NO: CBO - 01
UNIVERSITY of MARYLAND MEDICAL SYSTEM	EFFECTIVE DATE:	REVISION DATE(S):
Central Business Office	09/18/19	10/19/2020
SUBJECT: Financial Assistance		

- 4. In addition to qualifying for Financial Assistance based on income, a patient can qualify for Financial Assistance either through lack of sufficient insurance or excessive medical expenses based on the Financial Hardship criteria discussed below. Once a patient has submitted all the required information, the Financial Counselor will review and analyze the application and forward it to the Patient Financial Services Department for final determination of eligibility based on UMMS guidelines.
 - a. If the patient's application for Financial Assistance is determined to be complete and appropriate, the Financial Coordinator will recommend the patient's level of eligibility and forward for a second and final approval.
 - i. If the patient does qualify for Financial Assistance, the Financial Coordinator will notify clinical staff who may then schedule the patient for the appropriate hospital-based service.
 - ii. If the patient does not qualify for Financial Assistance, the Financial Coordinator will notify the clinical staff of the determination and the non-emergent/urgent hospital-based services will not be scheduled.
 - 1. A decision that the patient may not be scheduled for hospital-based, non-emergent/urgent services may be reconsidered by the Financial Clearance Executive Committee, upon the request of a Clinical Chair.
- 5. Once a patient is approved for Financial Assistance, Financial Assistance coverage is effective for the month of determination and a year prior to the determination. However, an UMMS hospital may decide to extend the Financial Assistance eligibility period further into the past or the future on a case-by-case basis. If additional healthcare services are provided beyond the eligibility period, patients must reapply to the program for clearance. In addition, changes to the patient's income, assets, expenses or family status are expected to be communicated to the Financial Assistance Program Department. All Extraordinary Collections Action activities, as defined below, will be terminated once the patient is approved for financial assistance and all the patient responsible balances are paid.
- 6. Account balances that have not been paid may be transferred to Bad Debt (deemed uncompensated care) and referred to an outside collection agency or to the UMMS hospital's attorney for legal and/or collection activity. Collection activities taken on behalf of the hospital by a collection agency or the hospital's attorney may include the following Extraordinary Collection Actions (ECAs):
 - a. Reporting adverse information about the individual to consumer credit reporting agencies or credit bureaus.
 - b. Commencing a civil action against the individual.

UNIVERSITY of MARYLAND	PAGE: 9 OF 14	POLICY NO: CBO - 01
UNIVERSITY of MARYLAND MEDICAL SYSTEM	EFFECTIVE DATE:	REVISION DATE(S):
Central Business Office	09/18/19	10/19/2020
SUBJECT: Financial Assistance		

- c. Placing a lien on an individual's property. A lien will be placed by the Court on primary residences within Baltimore City. The hospital will not pursue foreclosure of a primary residence but my maintain its position as a secured creditor if a property is otherwise foreclosed upon.
- d. Attaching or seizing an individual's bank account or any other personal property.
- e. Garnishing an individual's wage.
- 7. ECAs may be taken on accounts that have not been disputed or are not on a payment arrangement. ECAs will occur no earlier than 120 days from submission of first post-discharge bill to the patient and will be preceded by a written notice 30 days prior to commencement of the ECA. This written notice will indicate that financial assistance is available for eligible individuals, identify the ECAs that the hospital (or its collection agency, attorney, or other authorized party) intends to obtain payment for the care, and state a deadline after which such ECAs may be initiated. It will also include a Patient Billing and Financial Assistance Information Sheet. In addition, the hospital will make reasonable efforts to orally communicate the availability of financial assistance to the patient and tell the patient how he or she may obtain assistance with the application process. A presumptive eligibility review will occur prior to any ECA being taken. Finally, no ECA will be initiated until approval has been obtained from the CBO Revenue Cycle. UMMS will not engage in the following ECAs:
 - a. Selling debt to another party.
 - b. Charge interest on bills incurred by patients before a court judgement is obtained
- 8. If prior to receiving a service, a patient is determined to be ineligible for financial assistance for that service, all efforts to collect co-pays, deductibles or a percentage of the expected balance for the service will be made prior to the date of service or may be scheduled for collection on the date of service.
- 9. A letter of final determination will be submitted to each patient who has formally submitted an application. The letter will notify the patient in writing of the eligibility determination (including, if applicable, the assistance for which the individual is eligible) and the basis for the determination. If the patient is determined to be eligible for assistance other than free care, the patient will also be provided with a billing statement that indicates the amount the patient owes for the care after financial assistance is applied.

UNIVERSITY of MARYLAND	PAGE: 10 OF 14	POLICY NO: CBO - 01
UNIVERSITY of MARYLAND MEDICAL SYSTEM	EFFECTIVE DATE:	REVISION DATE(S):
Central Business Office	09/18/19	10/19/2020
SUBJECT: Financial Assistance		

- 10. Refund decisions are based on when the patient was determined unable to pay compared to when the patient payments were made. Refunds will be issued back to the patient for credit balances, due to patient payments, resulting from approved financial assistance on considered balance(s). Payments received for care rendered during the financial assistance eligibility window will be refunded, if the amount exceeds the patient's determined responsibility by \$5.00 or more.
- 11. If a patient is determined to be eligible for financial assistance, the hospital (and/or its collection agency or attorney) will take all reasonably available measures to reverse any ECAs taken against the patient to obtain payment for care rendered during the financial assistance eligibility window. Such reasonably available measures will include measures to vacate any judgment against the patient, lift levies or liens on the patient's property, and remove from the patient's credit report any adverse information that was reported to a consumer reporting agency or credit bureau.
- 12. Patients who have access to other medical coverage (e.g., primary and secondary insurance coverage or a required service provider, also known as a carve-out), must utilize and exhaust their network benefits before applying for the Financial Assistance Program.
- 13. The Financial Assistance Program will accept the Faculty Physicians, Inc.'s (FPI) completed financial assistance applications in determining eligibility for the UMMS Financial Assistance program. This includes accepting FPI's application requirements.
- 14. The Financial Assistance Program will accept all other UMMS hospital's completed financial assistance applications in determining eligibility for the program. This includes accepting each facility's application format.
- 15. The Financial Assistance Program does not cover Supervised Living Accommodations and meals while a patient is in the Day Program.
- 16. Where there is a compelling educational and/or humanitarian benefit, Clinical staff may request that the Financial Clearance Executive Committee consider exceptions to the Financial Assistance Program guidelines, on a case-by-case basis, for Financial Assistance approval.

UNIVERSITY of MARYLAND	PAGE: 11 OF 14	POLICY NO: CBO - 01
UNIVERSITY of MARYLAND MEDICAL SYSTEM	EFFECTIVE DATE:	REVISION DATE(S):
Central Business Office	09/18/19	10/19/2020
SUBJECT: Financial Assistance		

- a. Faculty requesting Financial Clearance/Assistance on an exception basis must submit appropriate justification to the Financial Clearance Executive Committee in advance of the patient receiving services.
- b. The Chief Medical Officer will notify the attending physician and the Financial Assistance staff of the Financial Clearance Executive Committee determination.

Financial Hardship

The amount of uninsured medical costs incurred at either, UMMC, MTC, UMROI, UMSJMC, UMBWMC, UMSMCC, UMSMCD, UMSMCE, UMCRMC, UCHS, and UM Capital will be considered in determining a patient's eligibility for the Financial Assistance Program. The following guidelines are outlined as a separate, supplemental determination of Financial Assistance, known as Financial Hardship. Financial Hardship will be offered to all patients who apply for Financial Assistance and are determined to be eligible.

Medical Financial Hardship Assistance is available for patients who otherwise do not qualify for Financial Assistance under the primary guidelines of this policy, but for whom:

1. Their medical debt incurred at UMMC, MTC, UMROI, UMSJMC, UMBWMC, UMSMCC, UMSMCD, UMSMCE, UMCRMC, UCHS, and UM Capital exceeds 25% of the Family Annual Household Income, which is creating Medical Financial Hardship.

For the patients who are eligible for both, the Reduced Cost Care under the primary Financial Assistance criteria and also under the Financial Hardship Assistance criteria, UMMC, MTC, UMROI, UMSJMC, UMBWMC, UMSMCC, UMSMCD, UMSMCE, UMCRMC, UCHS, and UM Capital will grant the reduction in charges, which is balance owed that is greater than 25% of the total annual household income.

Financial Hardship is defined as facility charges incurred at UMMC, MTC, UMROI, UMSJMC, UMBWMC, UMSMCC, UMSMCD, UMSMCE, UMCRMC, UCHS, and UM Capital for medically necessary treatment by a family household over a twelve (12) month period that exceeds 25% of that family's annual income.

Medical Debt is defined as out of pocket expenses for the facility charges incurred at UMMC, MTC, UMROI, UMSJMC, UMBWMC, UMSMCC, UMSMCD, UMSMCE, UMCRMC, UCHS, and/or UM Capital for medically necessary treatment.

UNIVERSITY of MARYLAND	PAGE: 12 OF 14	POLICY NO: CBO - 01
MEDICAL SYSTEM	EFFECTIVE DATE:	REVISION DATE(S):
Central Business Office	09/18/19	10/19/2020
SUBJECT: Financial Assistance		

Once a patient is approved for Financial Hardship Assistance, coverage will be effective for the month of the first qualifying date of service and a year prior to the determination. However, an UMMS hospital may decide to extend the Financial Hardship eligibility period further into the past or the future on a case-by-case basis according to their spell of illness/episode of care. It will cover the patient and the eligible family members living in the household for the approved reduced cost and eligibility period for medically necessary care.

All other eligibility, ineligibility, and procedures for the primary Financial Assistance program criteria apply for the Financial Hardship Assistance criteria, unless otherwise stated above.

<u>Appeals</u>

- Patients whose financial assistance applications are denied have the option to appeal the decision.
- Appeals can be initiated verbally or written.
- Patients are encouraged to submit additional supporting documentation justifying why the denial should be overturned.
- Appeals are documented within the third party data and workflow tool. They are then reviewed by the next level of management above the representative who denied the original application.
- If the first level of appeal does not result in the denial being overturned, patients have the option of escalating to the next level of management for additional reconsideration.
- The escalation can progress up to the Chief Financial Officer who will render a final decision.
- A letter of final determination will be submitted to each patient who has formally submitted an appeal.

UNIVERSITY of MARYLAND	PAGE: 13 OF 14	POLICY NO: CBO - 01			
MEDICAL SYSTEM	EFFECTIVE DATE:	REVISION DATE(S):			
Central Business Office	09/18/19	10/19/2020			
SUBJECT: Financial Assistance					

ATTACHMENTS:

ATTACHMENT A

Sliding Scale – Reduced Cost of Care

(FPL) a	2020 Federal Poverty Limits (FPL) and Maryland Dept of Health & Mental Hygiene (DHMH) Annual Income Eligibility Limit Guidelines		UMMS 100% Charity	UMMS 90% Charity	UMMS 80% Charity	UMMS 70% Charity	UMMS 60% Charity	UMMS 50% Charity	UMMS 40% Charity	UMMS 30% Charity	UMMS 20% Charity	UMMS 10% Charity
(DHI			Equals Up to 200% of MD DHMH Annual Income limits	Equals Up to 210% of MD DHMH Annual Income limits	Equals Up to 220% of MD DHMH Annual Income limits	Equals Up to 230% of MD DHMH Annual Income limits	Equals Up to 240% of MD DHMH Annual Income limits	Equals Up to 250% of MD DHMH Annual Income limits	Equals Up to 260% of MD DHMH Annual Income limits	Equals Up to 270% of MD DHMH Annual Income limits	Equals Up to 280% of MD DHMH Annual Income limits	Equals Up to 290% of MD DHMH Annual Income limits
House- hold (HH) Size	2020 FPL Annual Income Elig Limits	2020 MD DHMH Annual Income Elig Limits	If your total annual HH income level is at or below:	If your total annual HH income level is at or below:	If your total annual HH income level is at or below:	If your total annual HH income level is at or below:	If your total annual HH income level is at or below:	If your total annual HH income level is at or below:	lf your total annual HH income level is at or below:	If your total annual HH income level is at or below:	If your total annual HH income level is at or below:	If your total annual HH income level is at or below:
Size	Up to	Up to	Up to Max									
1	12,490	\$17,620	\$35,240	\$37,002	\$38,764	\$40,526	\$42,288	\$44,050	\$45,812	\$47,574	\$49,336	\$52,859
2	16,910	\$23,797	\$47,594	\$49,974	\$52,353	\$54,733	\$57,113	\$59,493	\$61,872	\$64,252	\$66,632	\$71,390
3	21,330	\$29,974	\$59,948	\$62,945	\$65,943	\$68,940	\$71,938	\$74,935	\$77,932	\$80,930	\$83,927	\$89,921
4	25,750	\$36,167	\$72,334	\$75,951	\$79,567	\$83,184	\$86,801	\$90,418	\$94,034	\$97,651	\$101,268	\$108,500
5	30,170	\$42,344	\$84,688	\$88,922	\$93,157	\$97,391	\$101,626	\$105,860	\$110,094	\$114,329	\$118,563	\$127,031
6	34,590	\$48,521	\$97,042	\$101,894	\$106,746	\$111,598	\$116,450	\$121,303	\$126,155	\$131,007	\$135,859	\$145,562

*All discounts stated above shall be applied to the amount the patient is personally responsible for paying after insurance reimbursements.

*Amounts billed to patients who qualify for Reduced-Cost of Care on a sliding scale (or for Financial Hardship Assistance) will be less than the amounts generally billed to those with insurance (AGB), which in Maryland is the charge established by the Health Services Cost Review Commission (HSCRC). UMMS determines AGB by using the amount Medicare would allow for the care (including the amount the beneficiary would be personally responsible for paying, which is the HSCRC amount; this is known as the "prospective Medicare method".

Effective 7/1/20

UNIVERSITY of MARYLAND	PAGE: 14 OF 14	POLICY NO: CBO - 01		
UNIVERSITY of MARYLAND MEDICAL SYSTEM	EFFECTIVE DATE:	REVISION DATE(S):		
Central Business Office	09/18/19	10/19/2020		
SUBJECT: Financial Assistance				

POLICY OWNER:

UMMS CBO

APPROVED:

Executive Compliance Committee Approved Initial Policy: 09/18/19 Executive Compliance Committee Approved Revisions: 10/19/2020